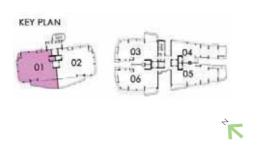
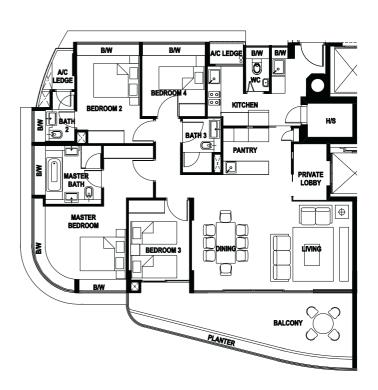
Type A I House No #04 - 01 to #11 - 01 Unit Size: 172m² (1851 ft²)

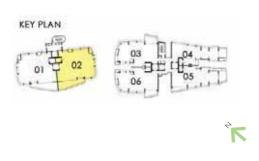


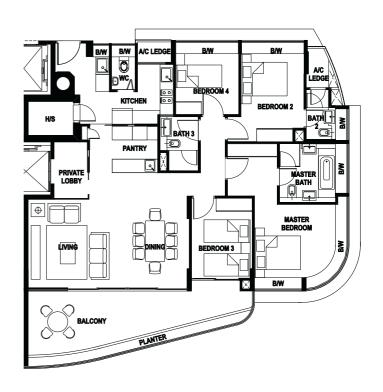


## BUYCONDO.sg

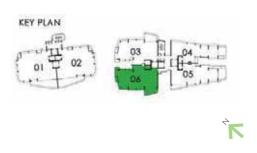
#### Type A2

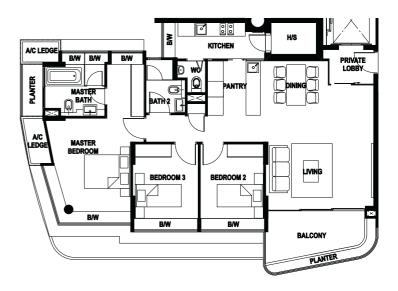
House No #04 - 02 to #11 - 02 Unit Size: 172m<sup>2</sup> (1851 ft<sup>2</sup>)





Type B1 House No #02 - 06, #04 - 06 to #11 - 06 Unit Size: 137m² (1475 ft²)

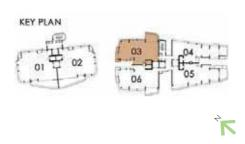


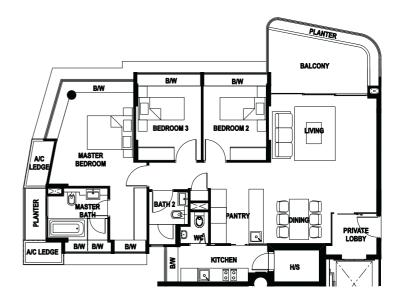


# **BUYCONDO.**sg

#### Type B2

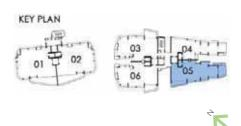
House No #04 - 03 to #11 - 03 Unit Size: 140m<sup>2</sup> (1507 ft<sup>2</sup>)

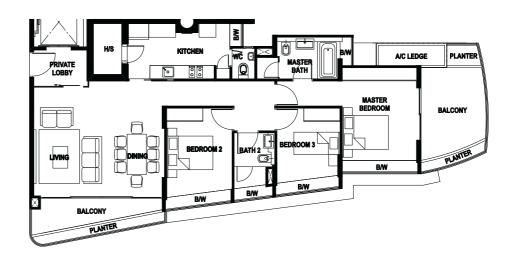




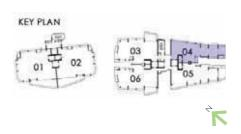
Type B3

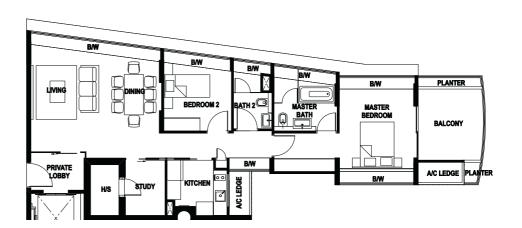
House No #02 - 05, #04 - 05 to #11 - 05
Unit Size: 145m² (1561 ft²)





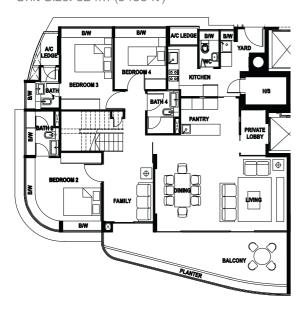
Type C House No #02 - 04, #04 - 04 to #11 - 04 Unit Size: 119m<sup>2</sup> (1281 ft<sup>2</sup>)



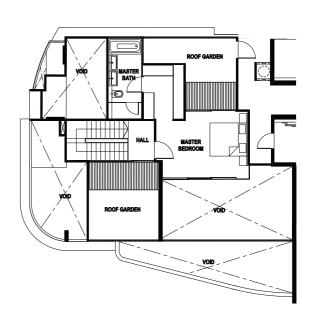


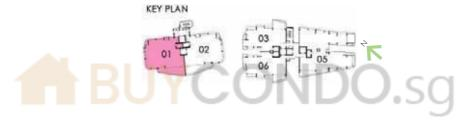
### Type PHI Lower Level

House No #12 - 01 Unit Size: 324m² (3488 ft²)



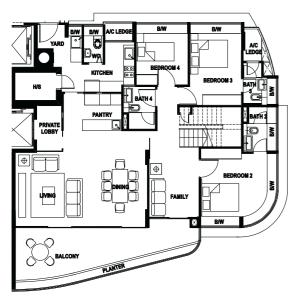
### Type PHI Upper Level



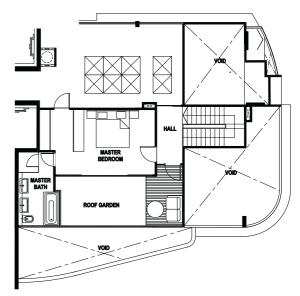


### Type PH2 Lower Level

House No #12 - 02 Unit Size: 299m² (3218 ft²)



### Type PH2 Upper Level





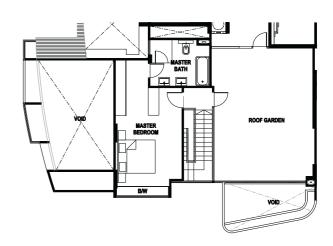
### **PENTHOUSE**

#### GAGGENAU LAUFEN hansgrohe

## Type PH3 Lower Level House No #12 - 06 Unit Size: 256m² (2756 ft²)



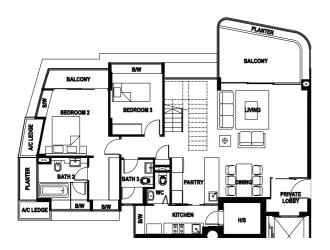
### Type PH3 Upper Level



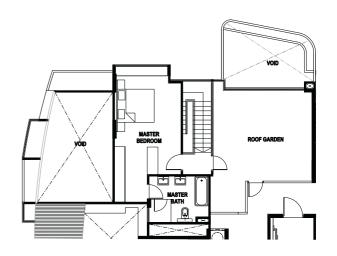


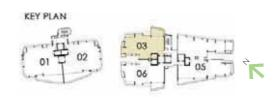
### Type PH4 Lower Level

House No #12 - 03 Unit Size: 249m² (2680 ft²)

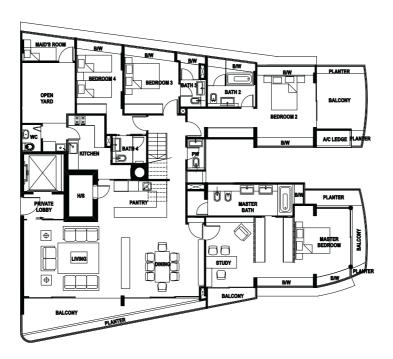


### Type PH4 Upper Level





## Type PH5 Lower Level House No #12-05 Unit Size: 478m² (5145 ft²)



Type PH5 Upper Level

