

# DUAL KEY One family, two homes. Same address, true privacy.

Living together in the same house doesn't mean having to compromise on one's privacy. Urban Vista's dual key apartments are thoughtfully designed to cater to the needs of multigenerational living. With separate living space and entrances for two households, residents can enjoy family bliss with the knowledge that their personal space is preserved. With greater privacy and convenience, homeowners also have the flexibility to set up a home office or let the apartment out for rental income. The dual key collection is available in 2-, 3- and 4-bedroom units.





# GARDEN HOME

Exclusively yours. Space for your private enjoyment.

Enjoy the luxury of having your living areas extended seamlessly out to a private enclosed space. Turn it into a garden or use it as an alfresco dining area as your party spills out to the exterior. **TYPE 2B2** 3 Bedroom + PES 92 sqm / 990 sqft #04-02

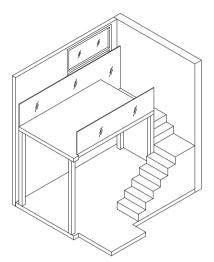
EDGE

**TYPE 2A2** 3 Bedroom Dual Key + PES 96 sqm / 1033 sqft #04-01



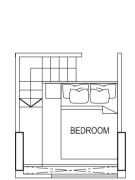


FURNITURE DECK

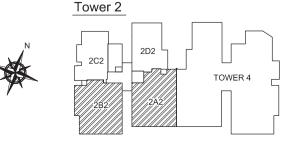


ISOMETRIC





FURNITURE DECK



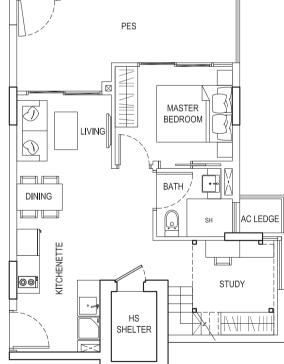
TYPE 2C2 2 Bedroom + PES 56 sqm / 603 sqft #01-03

#01-04

TYPE 2A

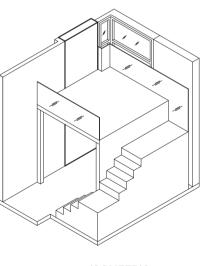
3 Bedroom Dual Key 83 sqm / 893 sqft #05-01 #07-01 #09-01



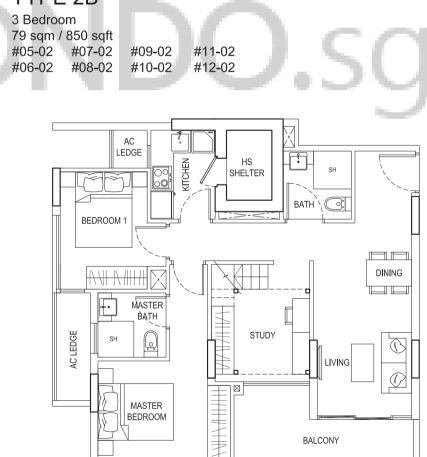


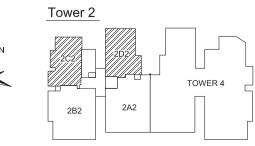






ISOMETRIC

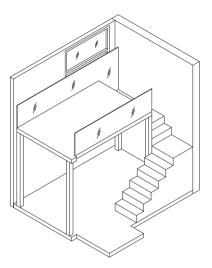




#06-01 #08-01 #12-01 AC LEDGE HS 00 00 SHELTER ≥ STUDY >-< FIFI SH BATH •-• DINING  $\bigcirc$ BATH MASTER LIVING BEDROOM STUDIO  $\mathcal{LD}$ BALCONY AC LEDGE



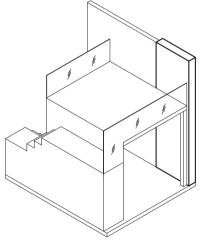




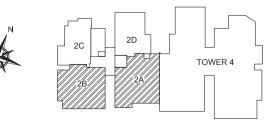
ISOMETRIC



FURNITURE DECK





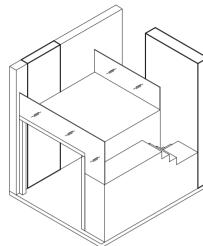


## TYPE 2C

2 Bedroom 51 sqm / 549 sqft #03-03 #07-03 #11-03 #05-03 #09-03

#### BALCONY AC LEDGE MASTER BEDROOM LIVING LÈ (f)DINING ••• BATH 00 AC LEDGE SH STUDY HS SHELTER





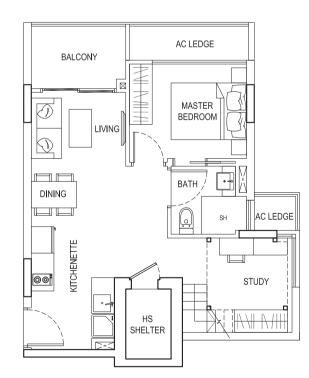
FURNITURE DECK

ISOMETRIC

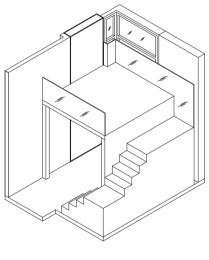
TYPE 2A3 1 Bedroom 51 sqm / 549 sqft #10-01 #11-01



55 sqm /	592 sqft			
#02 <b>-</b> 04	#04-04	#06 <b>-</b> 04	#08 <b>-</b> 04	#12 <b>-</b> 04
#03-04	#05-04	#07-04	#09-04	







ISOMETRIC

Tower 2 TOWER 4

2A

2B

BEDROOM

FURNITURE DECK

The above plans and illustrations are subject to changes as may be approved by relevant authorities. Plans and illustrations are not drawn to scale.

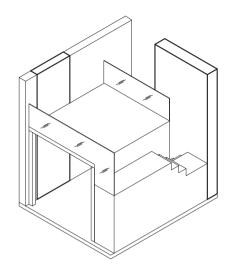
### TYPE 2C4

2 Bedroom 52 sqm / 560 sqft #02-03 #06-03 #10-03 #04-03 #08-03 #12-03





FURNITURE DECK

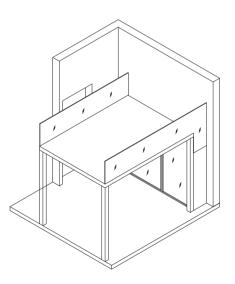


ISOMETRIC

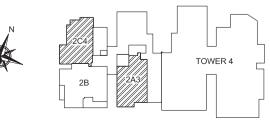




FURNITURE DECK





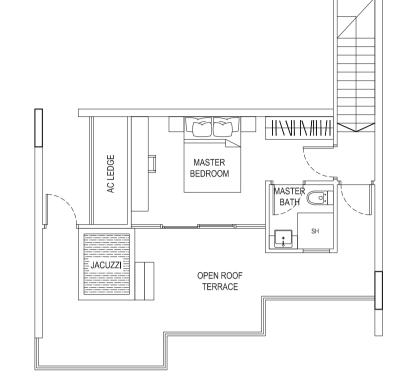


TYPE 2A1

#13-01

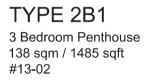
3 Bedroom Dual Key Penthouse

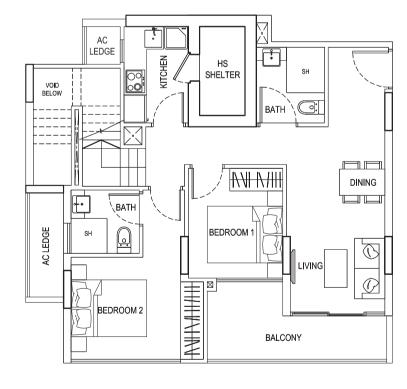
134 sqm / 1442 sqft AC LEDGE HS SHELTER 00 00 ΝĒ VOID F SH  $\geq$ •-BATH DINING NH N/III/ BATH £ Y) LIVING BEDROOM 1 STUDIO  $\bigcirc$ BALCONY AC LEDGE BALCONY



LOWER FLOOR

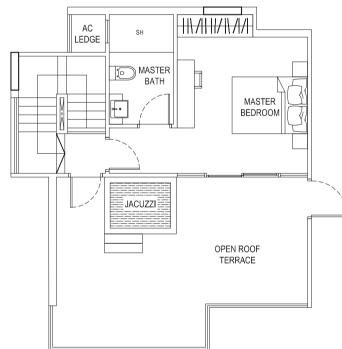
UPPER FLOOR



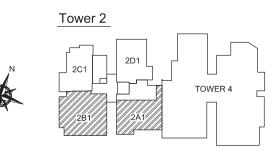


LOWER FLOOR



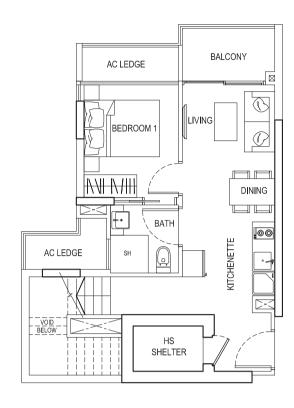


UPPER FLOOR

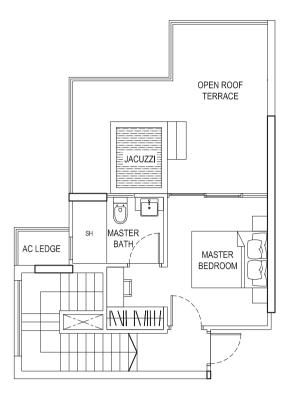


The above plans and illustrations are subject to changes as may be approved by relevant authorities. Plans and illustrations are not drawn to scale.

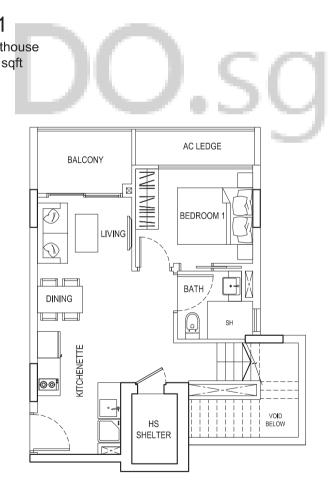
TYPE 2C1 2 Bedroom Penthouse 99 sqm / 1066 sqft #13-03



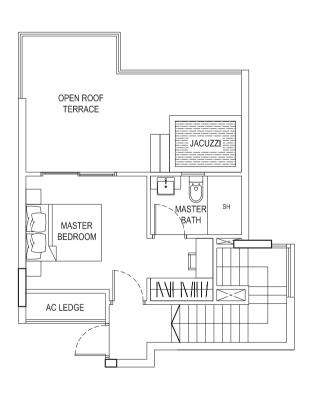
LOWER FLOOR

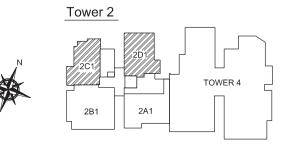


UPPER FLOOR



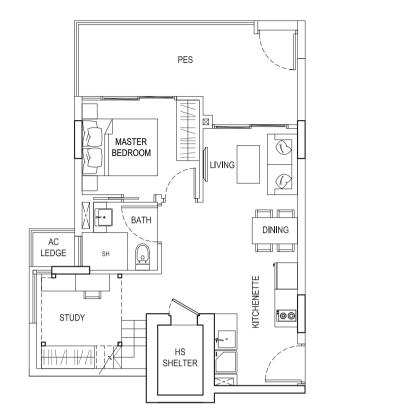
LOWER FLOOR





TYPE 4A2 2 Bedroom + PES 61 sqm / 657 sqft #01-05

TYPE 4C2 3 Bedroom + PES 92 sqm / 990 sqft #04-07

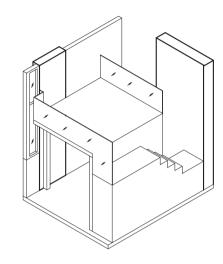




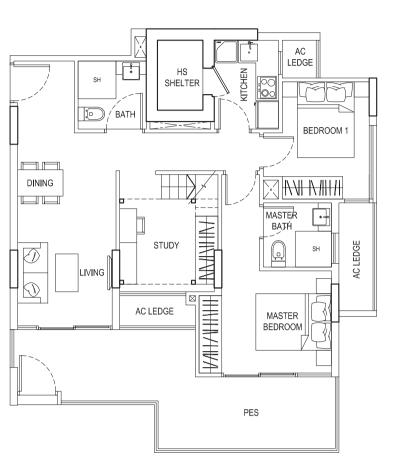
FURNITURE DECK

BEDROOM

FURNITURE DECK



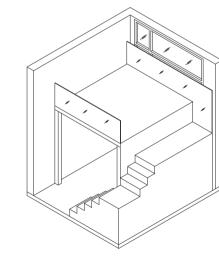
ISOMETRIC



TYPE 4B2 2 Bedroom + PES 55 sqm / 592 sqft #01-06

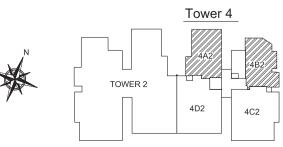




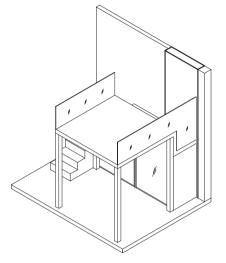


ISOMETRIC



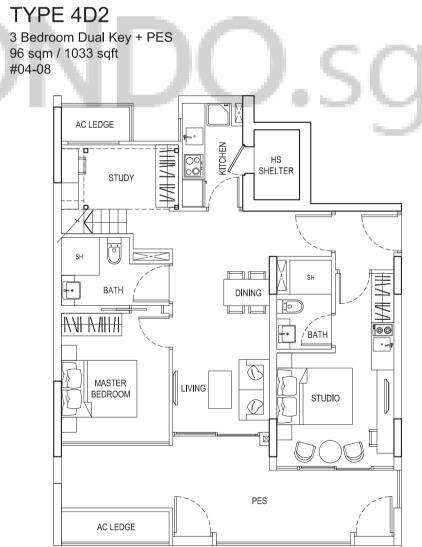






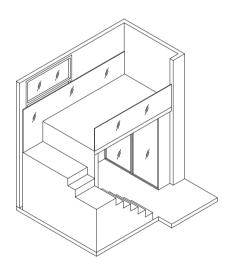
FURNITURE DECK

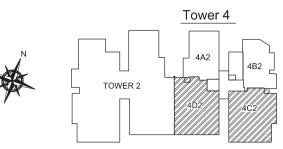
ISOMETRIC





FURNITURE DECK





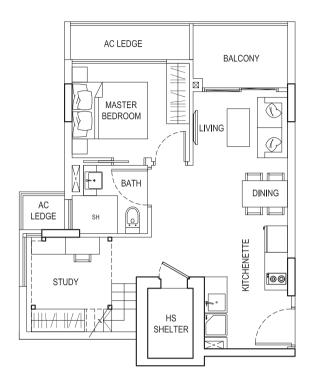
TYPF 4A

_ I.	II		4/4	
2	Bec	lrooi	m	

E 200.00				
55 sqm /	592 sqft			
#02-05	#04-05	#06-05	#08-05	#12 <b>-</b> 05
#03-05	#05-05	#07-05	#09-05	

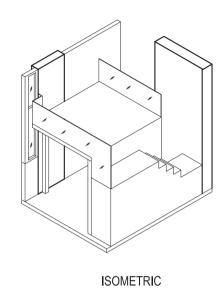
## TYPE 4C

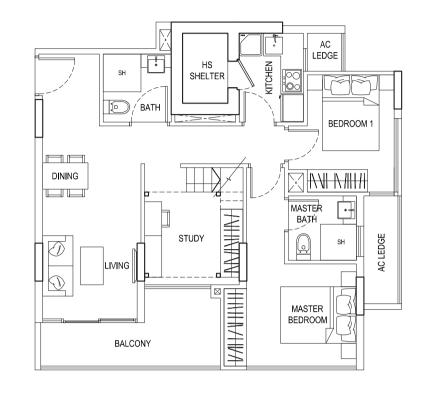
3 Bedroom 79 sqm / 850 sqft







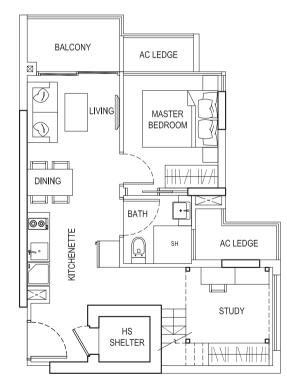




TYPE 4B

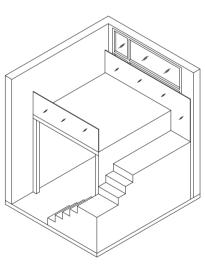
2 Bedroom 51 sqm / 549 sqft #03-06 #07-06 #11-06 #05-06 #09-06



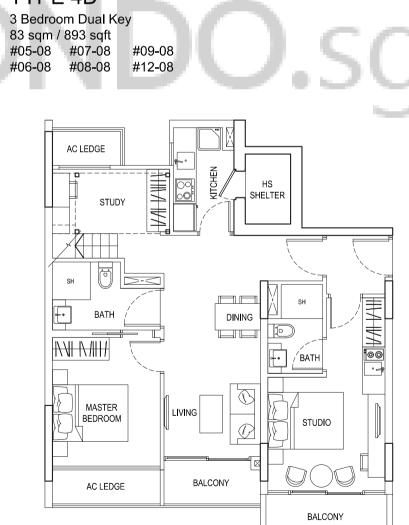


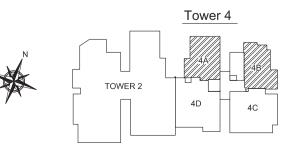
BEDROOM

FURNITURE DECK



ISOMETRIC

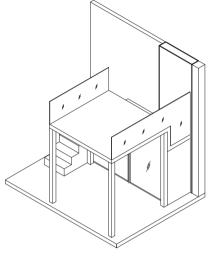




#05-07 #07-07 #09-07 #11-07 #06-07 #08-07 #10-07 #12-07



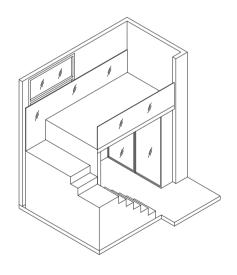
FURNITURE DECK

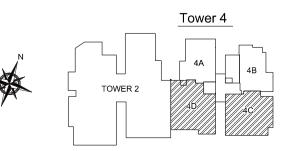


ISOMETRIC



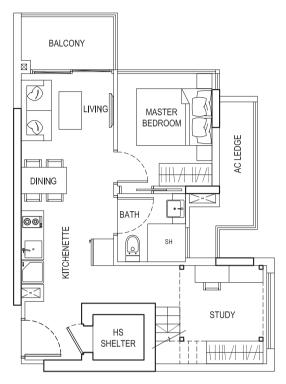
FURNITURE DECK





#### TYPE 4B4

2 Bedroom 52 sqm / 560 sqft #02-06 #06-06 #10-06 #04-06 #08-06 #12-06



HS

SHELTER

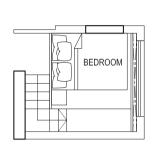
•••

LIVING

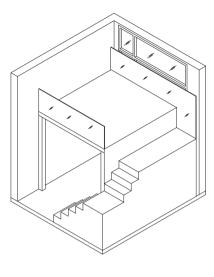
BATH

STUDY

AC LEDGE



FURNITURE DECK



ISOMETRIC



#### TYPE 4D3 1 Bedroom

51 sqm / 549 sqft #10-08 #11-08

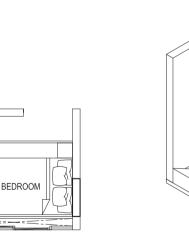
00

DINING

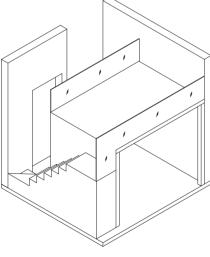
 $\square$ 

BALCONY

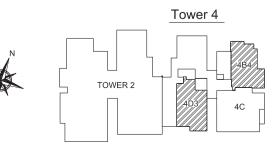




FURNITURE DECK

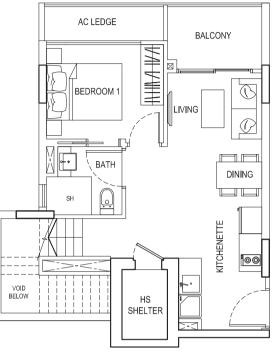


ISOMETRIC



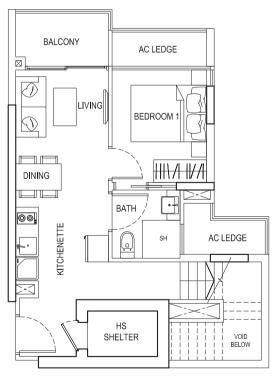
The above plans and illustrations are subject to changes as may be approved by relevant authorities. Plans and illustrations are not drawn to scale.

TYPE 4A1

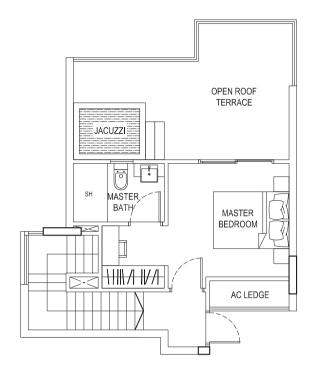


LOWER FLOOR

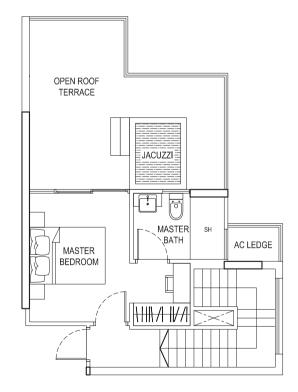




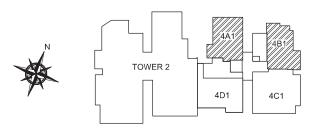
LOWER FLOOR



UPPER FLOOR



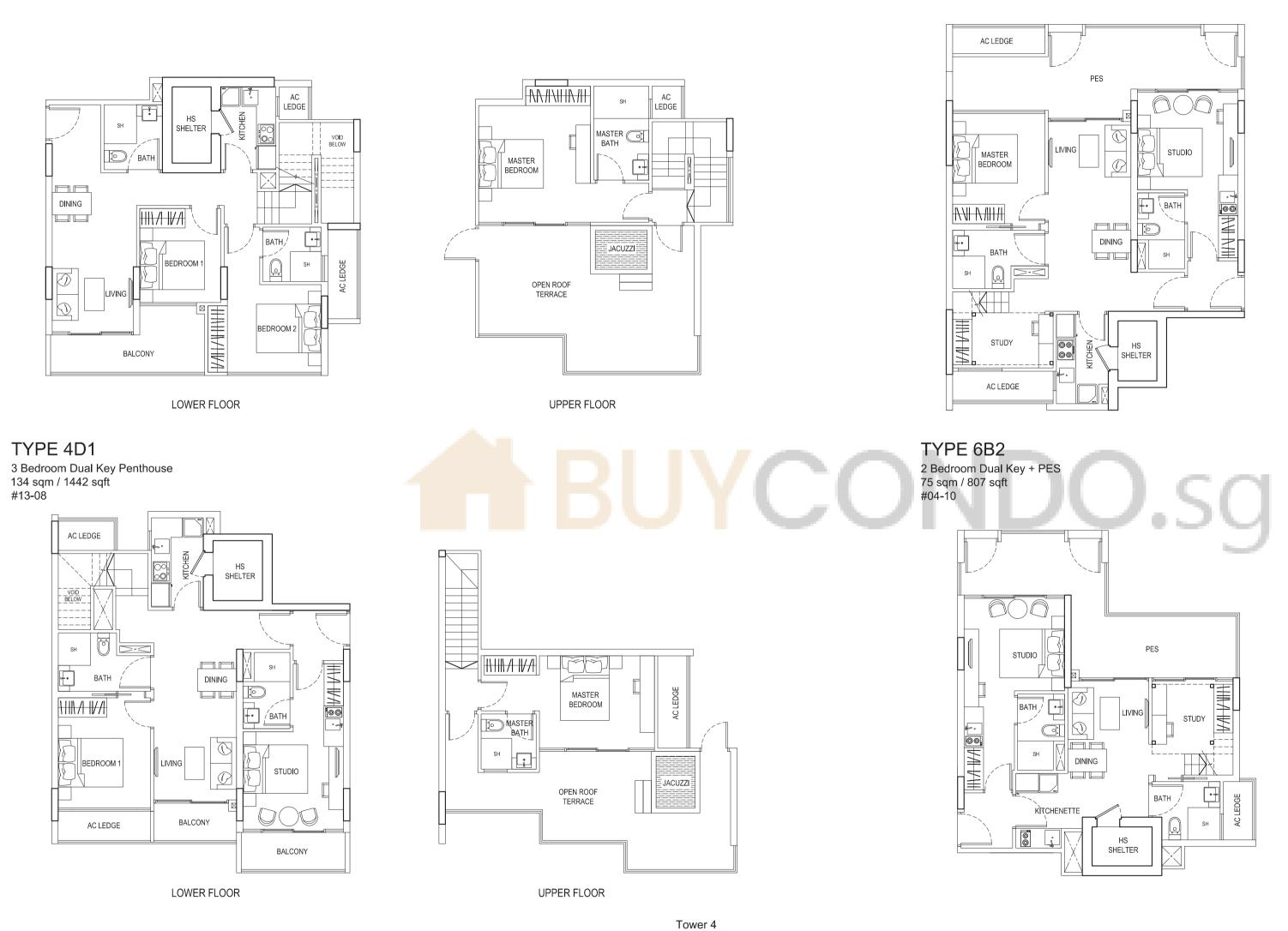




TYPE 4C1 3 Bedroom Penthouse 138 sqm / 1485 sqft #13**-**07

# TYPE 6A2

97 sqm / 1044 sqft #04-09



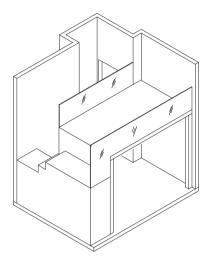
The above plans and illustrations are subject to changes as may be approved by relevant authorities. Plans and illustrations are not drawn to scale.

TOWER 2

3 Bedroom Dual Key + PES



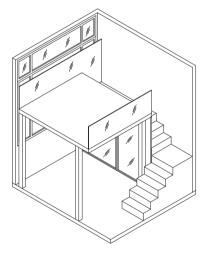




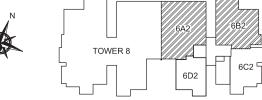
ISOMETRIC



FURNITURE DECK

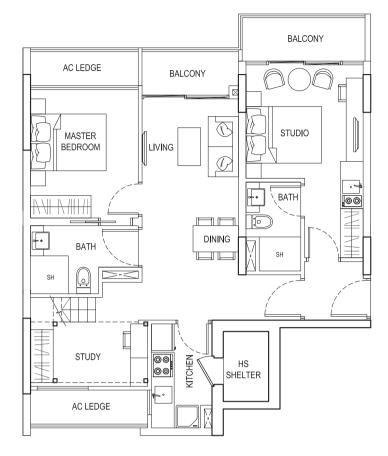




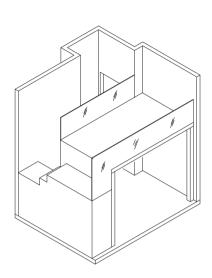


#### TYPE 6A

3 Bedroom Dual Key 84 sqm / 904 sqft #05-09 #07-09 #09-09 #06-09 #08-09 #12-09







FURNITURE DECK

ISOMETRIC

### TYPE 6B

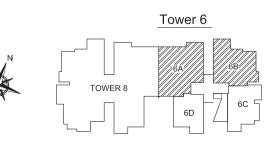
2 Bedroom Dual Key 64 sqm / 689 sqft #05-10 #07-10 #09-10 #11-10 #06-10 #08-10 #10-10 #12-10





FURNITURE DECK

ISOMETRIC

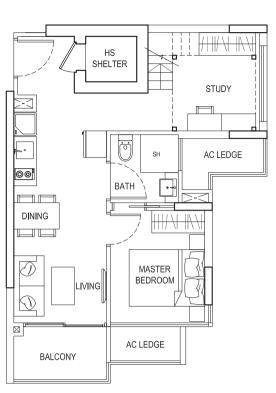


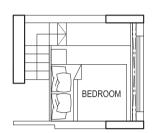
TYPE 6C

2 Bedroom 51 sqm / 549 sqft #03-11 #07-11 #11-11 #05-11 #09-11

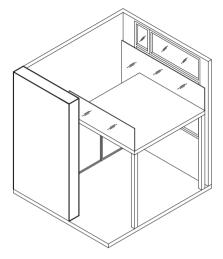
TYPE 6D

1 Bedroom

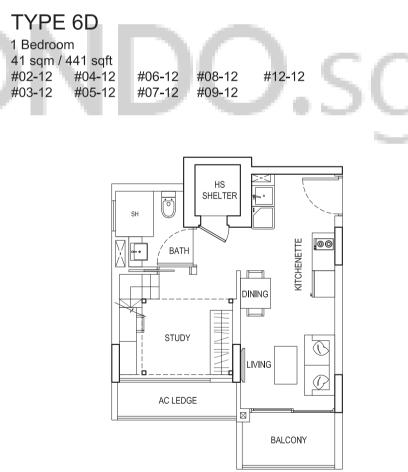




FURNITURE DECK

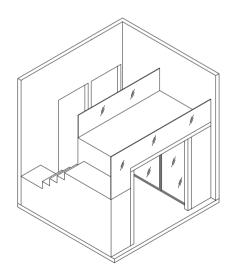


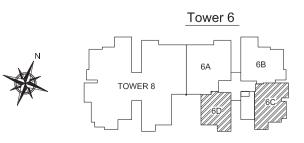
ISOMETRIC





FURNITURE DECK





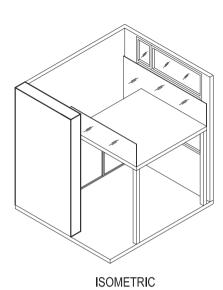
#### TYPE 6C4

2 Bedroom 52 sqm / 560 sqft #02-11 #06-11 #10-11 #04-11 #08-11 #12-11

#### /+++/->|-+|>\_>+ HS SHELTER STUDY ī BATH • =0 DINING AC LEDGE $\bigcirc$ MASTER BEDROOM LIVING BALCONY



FURNITURE DECK

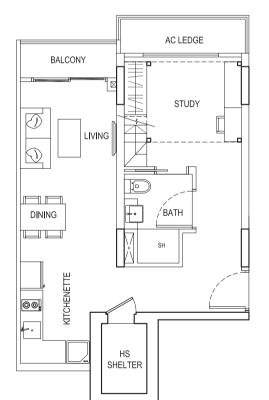


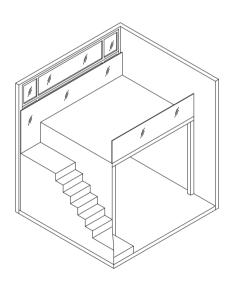
TYPE 6A1 3 Bedroom Dual Key Penthouse 135 sqm / 1453 sqft #13-09



TYPE 6A3 1 Bedroom

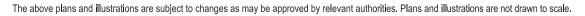
51 sqm / 549 sqft #10-09 #11-09





ISOMETRIC

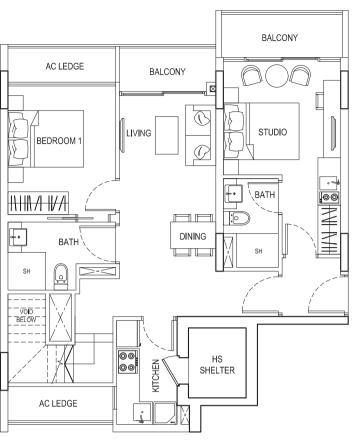
Tower 6 TOWER 8

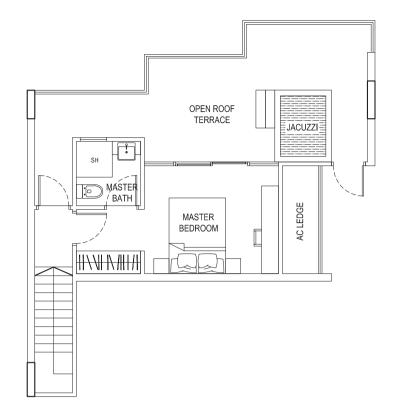


 $\frown$ 

BEDROOM

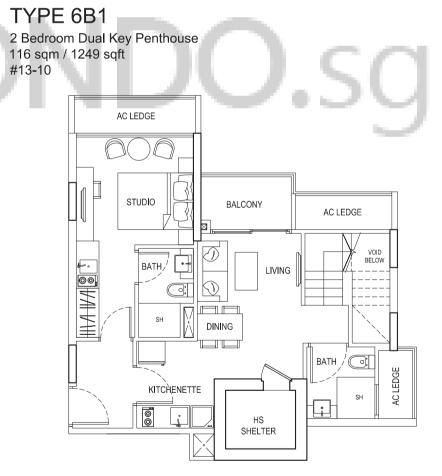
FURNITURE DECK

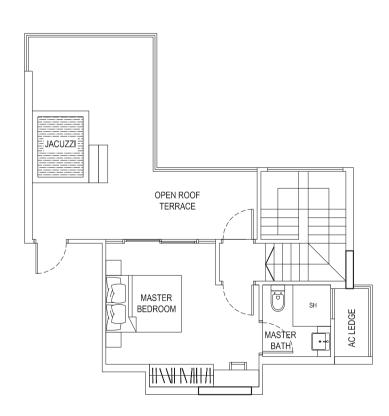




LOWER FLOOR

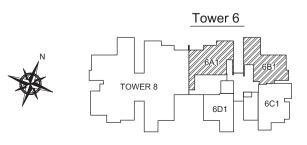
UPPER FLOOR



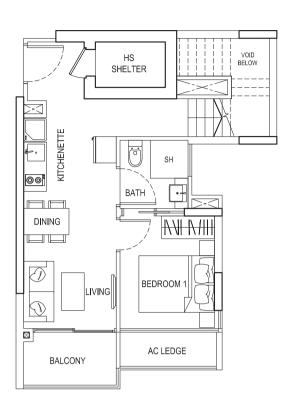


LOWER FLOOR

UPPER FLOOR



TYPE 6C1 2 Bedroom Penthouse 97 sqm / 1044 sqft #13-11

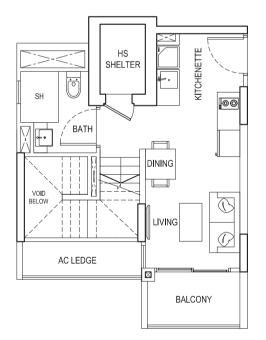


|<del>|N\||N/|||</del>|| MASTER BEDROOM MASTER AC LEDGE SH JACUZZI  $\square$ OPEN ROOF TERRACE

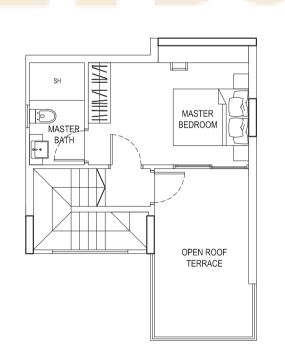
LOWER FLOOR



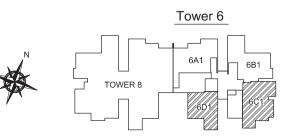
TYPE 6D1 1 Bedroom Penthouse 78 sqm / 840 sqft #13-12



LOWER FLOOR

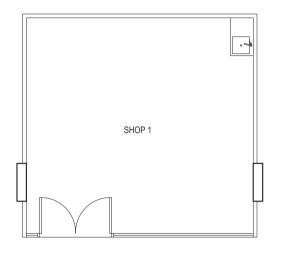


UPPER FLOOR

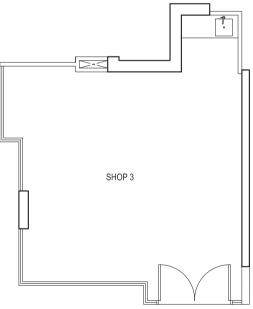


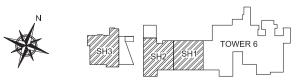
YC

SH 1 35 sqm / 377 sqft #01-48

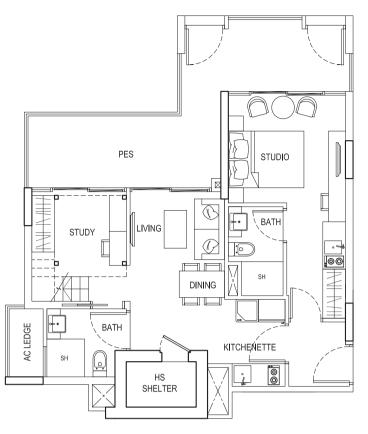






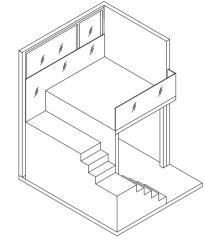


TYPE 8C2 2 Bedroom Dual Key + PES 75 sqm / 807 sqft #04-15





FURNITURE DECK



ISOMETRIC



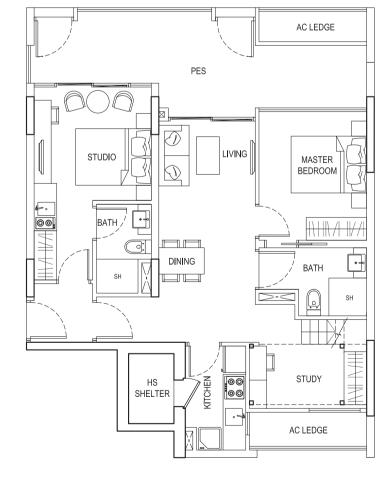
TYPE 8A

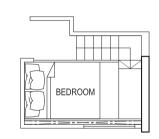


# TYPE 8D2 3 Bedroom Dual Key + PES

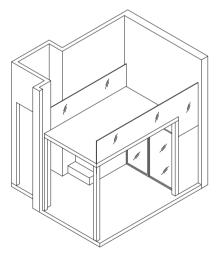
97 sqm / 1044 sqft #04-16



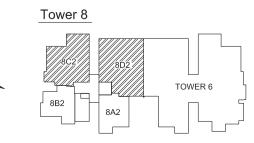




FURNITURE DECK



ISOMETRIC

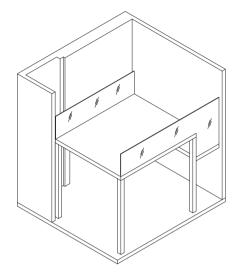


The above plans and illustrations are subject to changes as may be approved by relevant authorities. Plans and illustrations are not drawn to scale.

#02-13 #04-13 #06-13 #08-13 #12-13 #03-13 #05-13 #07-13 #09-13

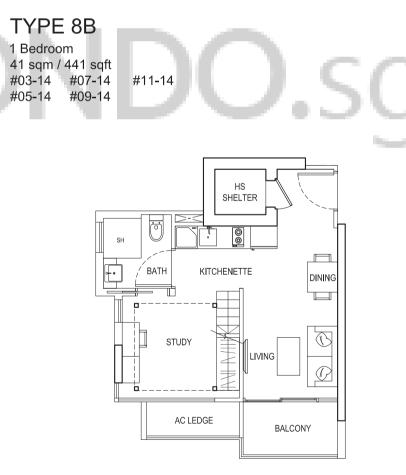






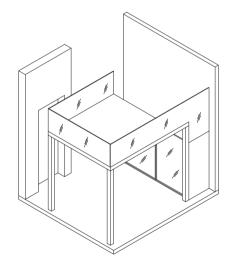
FURNITURE DECK

ISOMETRIC

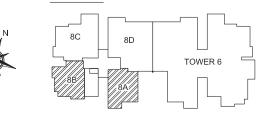


BEDROOM

FURNITURE DECK





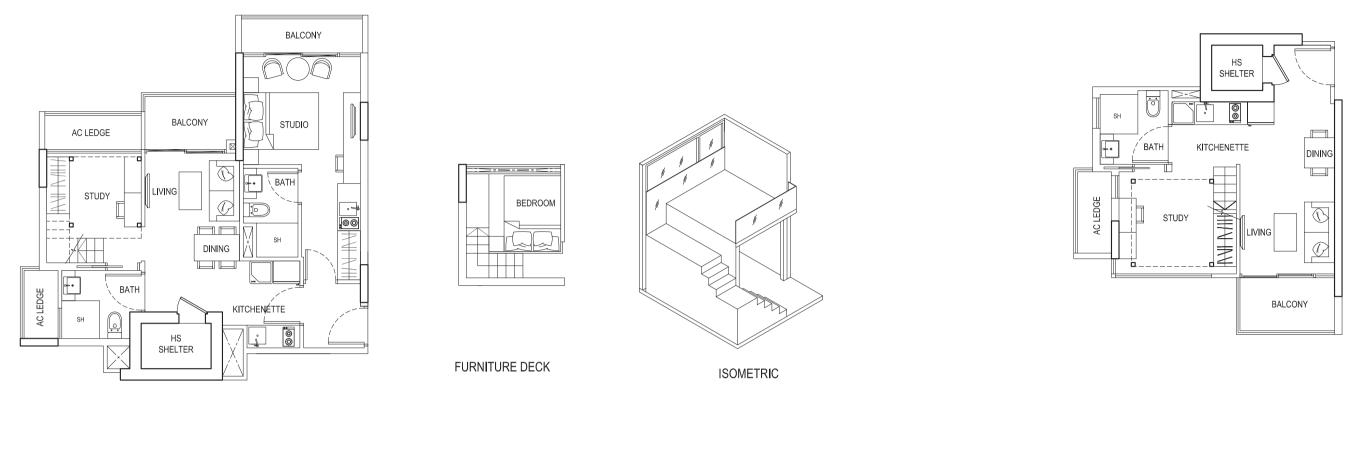


### TYPE 8C

2 Bedroom Dual Key 64 sqm / 689 sqft #05-15#07-15#09-15#11-15#06-15#08-15#10-15#12-15

# TYPE 8B4

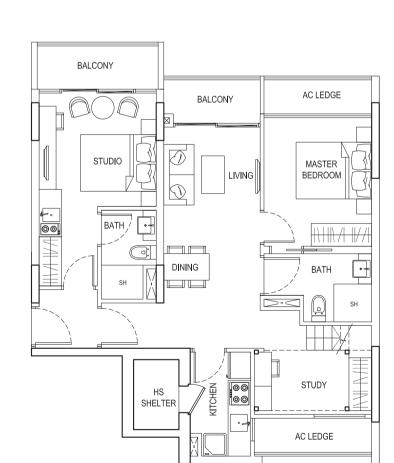
1 Bedroom 40 sqm / 431 sqft #02-14 #06-14 #10-14 #04-14 #08-14 #12-14



#### TYPE 8D

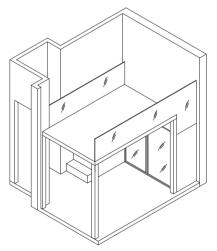
3 Bedroom Dual Key 84 sqm / 904 sqft #05-16 #07-16 #09-16 #06-16 #08-16 #12-16



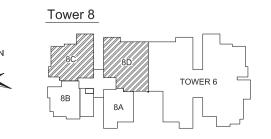




FURNITURE DECK



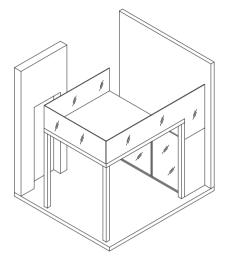
ISOMETRIC







FURNITURE DECK

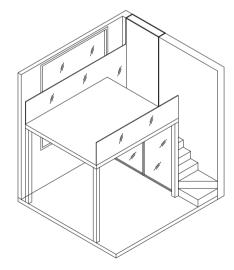


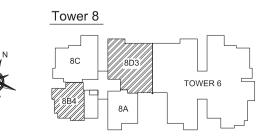
ISOMETRIC



 $\square$ BEDROOM

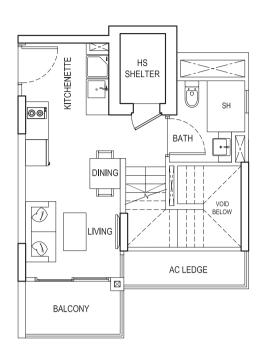
FURNITURE DECK



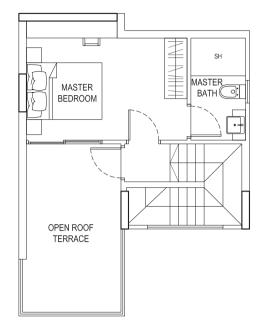


TYPE 8A1 1 Bedroom Penthouse 78 sqm / 840 sqft #13-13

TYPE 8C1 2 Bedroom Dual Key Penthouse 116 sqm / 1249 sqft #13-15





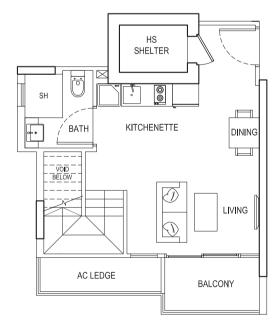


UPPER FLOOR

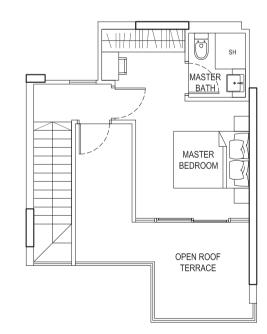




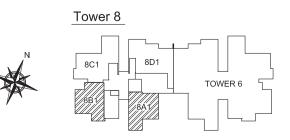


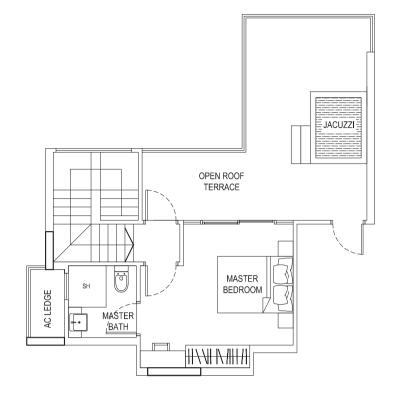


LOWER FLOOR



UPPER FLOOR



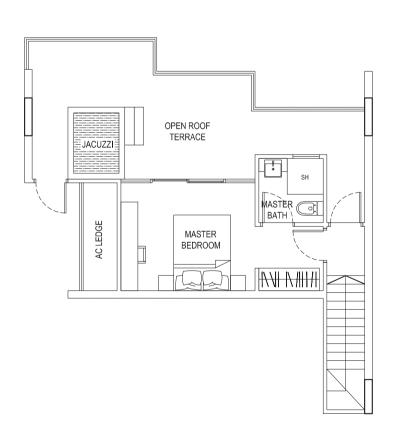


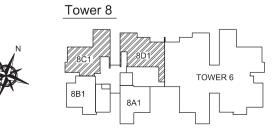
LOWER FLOOR

UPPER FLOOR



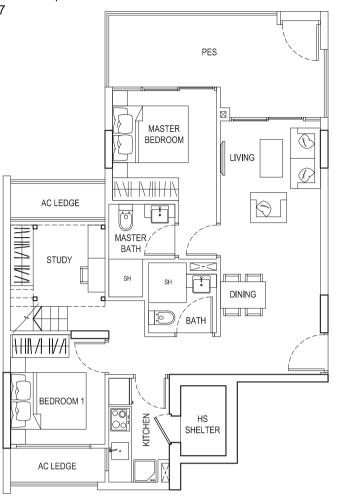






TYPE 10A2

3 Bedroom + PES 85 sqm / 915 sqft #01-17



MASTER BEDROOM

i

MASTER BATH

00

SH

••

BEDROOM 1

AC LEDGE

AC LEDGE

PES

LIVINO

;D

SH

BATH

-[;]-

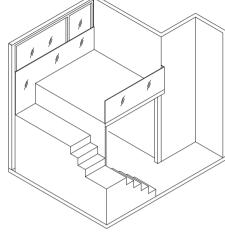
 $\overline{\mathbb{O}}$ 

AC LEDGE

STUDY

HS SHELTER





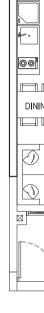
FURNITURE DECK

BEDROOM

FURNITURE DECK



2 Bedroom + PES 56 sqm / 603 sqft #01-19



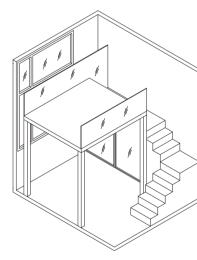
**TYPE 10B2** 3 Bedroom + PES 91 sqm / 980 sqft #01-18

Ð

D

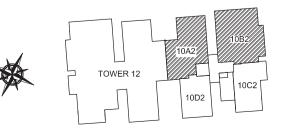
DINING 

TYPE 10D2 1 Bedroom + PES ( -49 sqm / 527 sqft #01-20



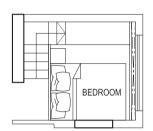
ISOMETRIC

Tower 10

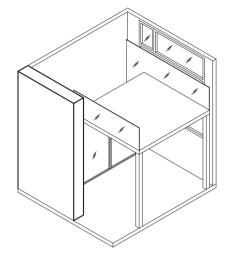


The above plans and illustrations are subject to changes as may be approved by relevant authorities. Plans and illustrations are not drawn to scale.

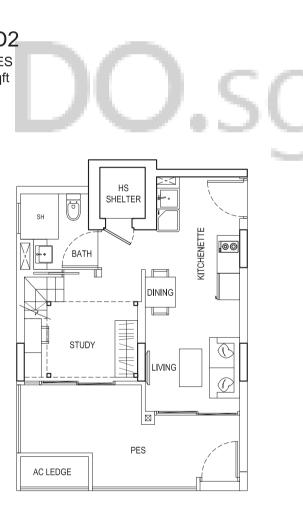




FURNITURE DECK

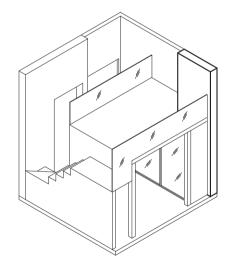


ISOMETRIC

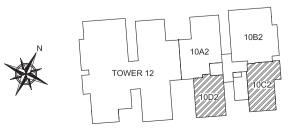


BEDROOM

FURNITURE DECK



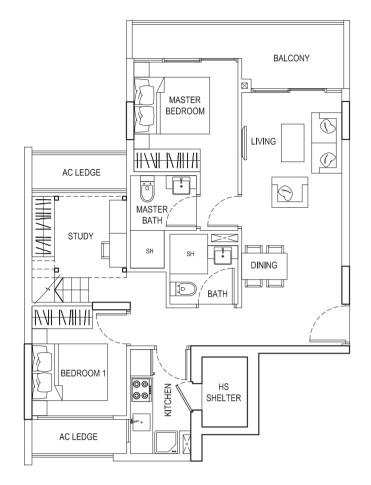
ISOMETRIC



### TYPE 10A

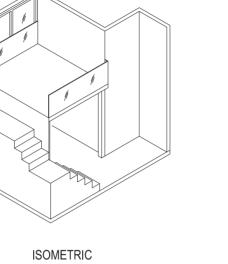
3 Bedroom 79 sqm / 850 sqft

#02-17 #04-17 #06-17 #08-17 #12-17 #03-17 #05-17 #07-17 #09-17





FURNITURE DECK



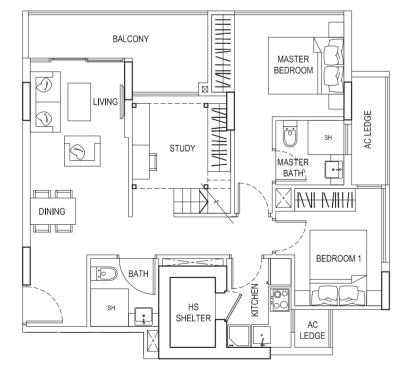
TYPE 10C 2 Bedroom 51 sqm / 549 sqft #03-19 #07-19 #11-19 #05-19 #09-19

> DINING Ø  $\bigcirc$ BALCONY

## TYPE 10B

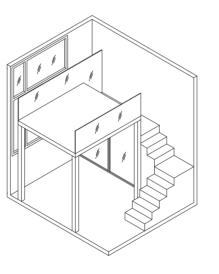
3 Bedroo 79 sqm /					
#02-18	#04-18	#06-18	#08-18	#10-18	#12-18
#03-18	#05-18	#07-18	#09-18	#11-18	

TYPE 10D 1 Bedroom





FURNITURE DECK

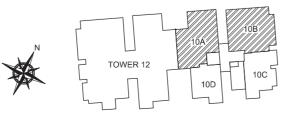


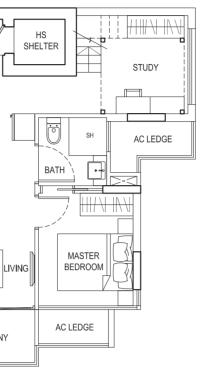
ISOMETRIC



BALCONY

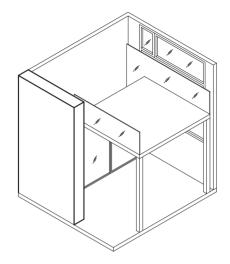
#### TOWER 10







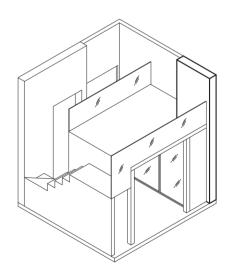




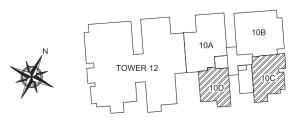
ISOMETRIC

BEDROOM

FURNITURE DECK

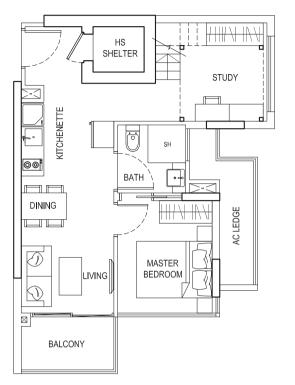


ISOMETRIC



### TYPE 10C4

2 Bedroom 52 sqm / 560 sqft #02-19 #06-19 #10-19 #04-19 #08-19 #12-19





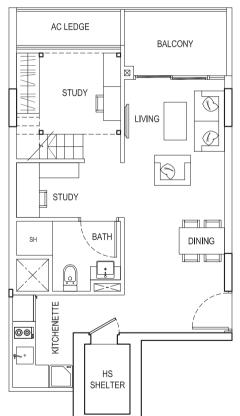
FURNITURE DECK

ISOMETRIC



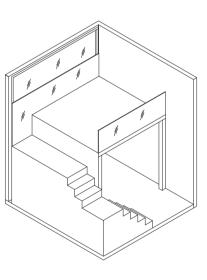
TYPE 10A3

1 Bedroom 54 sqm / 581 sqft #10-17 #11-17



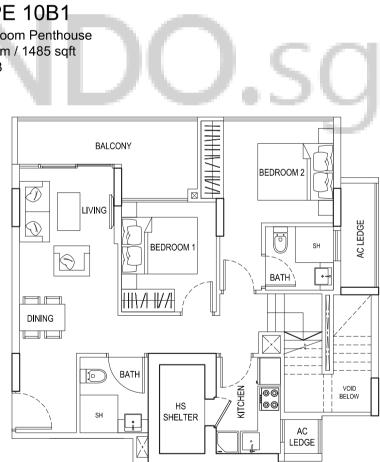


FURNITURE DECK

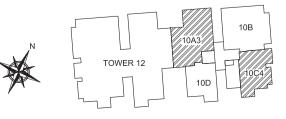


ISOMETRIC

**TYPE 10B1** 3 Bedroom Penthouse 138 sqm / 1485 sqft #13-18

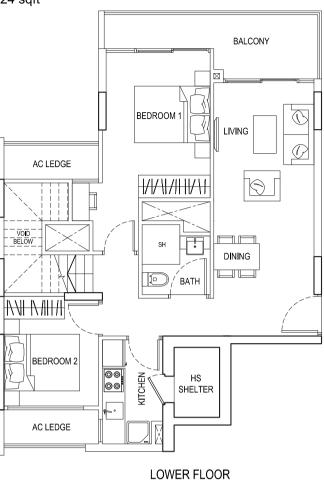


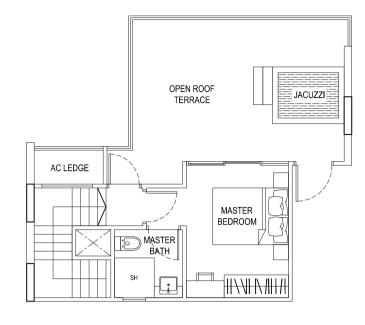
Tower 10

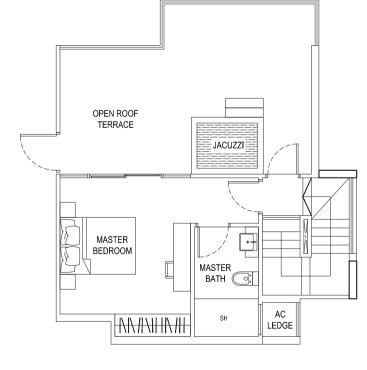


**TYPE 10A1** 3 Bedroom Penthouse 123 sqm / 1324 sqft #13-17





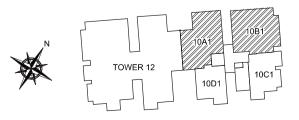




LOWER FLOOR

UPPER FLOOR

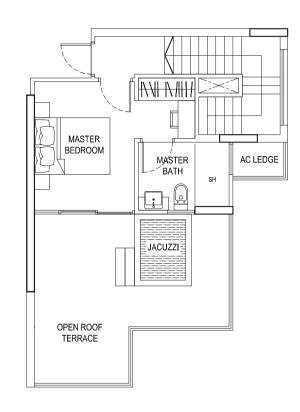
TOWER 10



TYPE 10C1 2 Bedroom Penthouse 99 sqm / 1066 sqft #13-19

> HS SHELTER VOID BELOW Ö SH AC LEDGE **•**-• BATH ╶╦╧┟╜ DINING 111/ <del>\</del> 1\\  $\bigcirc$ BEDROOM ' LIVING  $\bigcirc$ AC LEDGE BALCONY

> > LOWER FLOOR

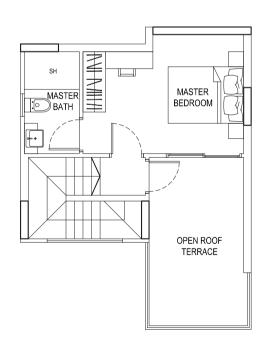


UPPER FLOOR

TYPE 10D1 1 Bedroom Penthouse 78 sqm / 840 sqft #13-20

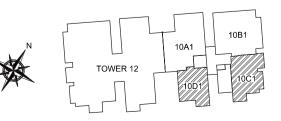
> HS SHELTER ; ; 00 SH BATH DINING VOID  $\bigcirc$ AC LEDGE BALCONY

> > LOWER FLOOR



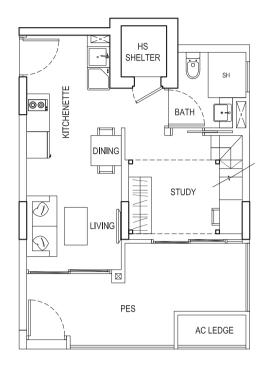
UPPER FLOOR

TOWER 10

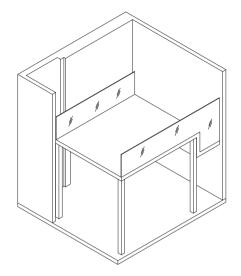


The above plans and illustrations are subject to changes as may be approved by relevant authorities. Plans and illustrations are not drawn to scale.

1 Bedroom + PES 49 sqm / 527 sqft #01-21

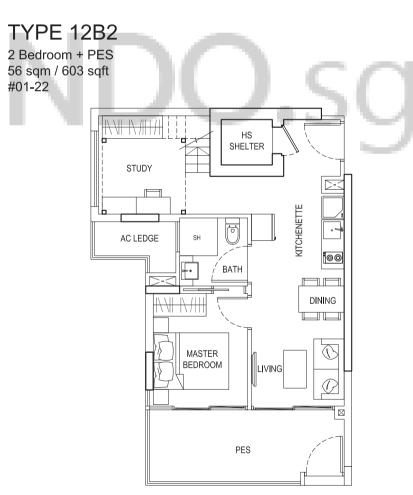


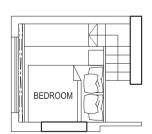




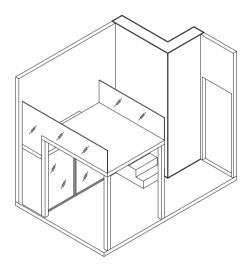
FURNITURE DECK

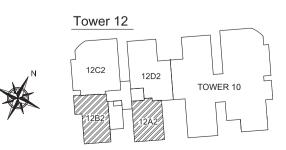
ISOMETRIC





FURNITURE DECK

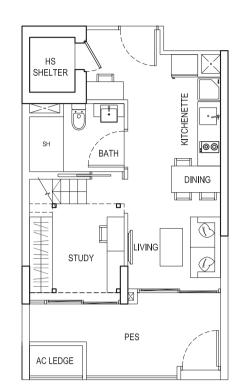




**TYPE 16C2** 1 Bedroom + PES 47 sqm / 506 sqft #01-31

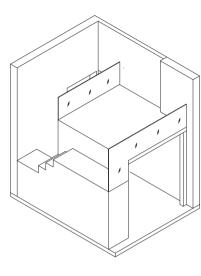
# **TYPE 16E2**

1 Bedroom + PES 47 sqm / 506 sqft #01-33





FURNITURE DECK

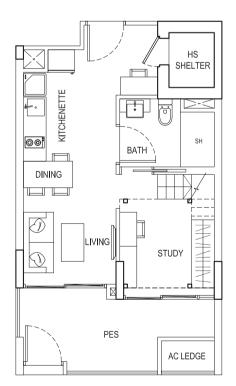


ISOMETRIC



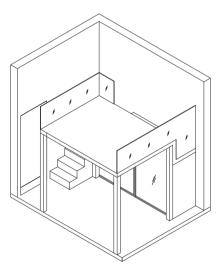
TYPE 16D2 1 Bedroom + PES 47 sqm / 506 sqft #01-32





BEDROOM

FURNITURE DECK



ISOMETRIC

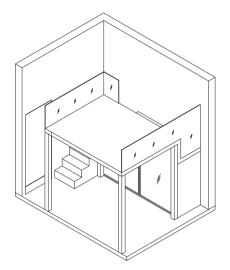
Tower 16 16F2 16E2











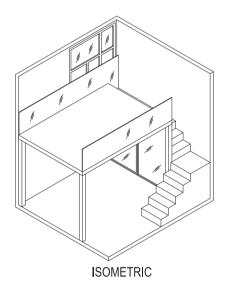
FURNITURE DECK

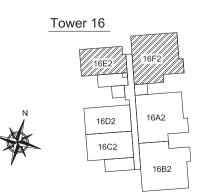
ISOMETRIC





FURNITURE DECK



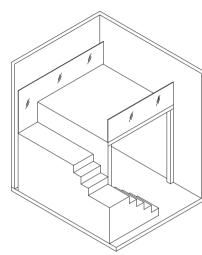


The above plans and illustrations are subject to changes as may be approved by relevant authorities. Plans and illustrations are not drawn to scale.

**TYPE 12C2** 3 Bedroom + PES 90 sqm / 969 sqft #01-23

#### PES MASTER BEDROOM AC LEDGE LIVING AC LEDGE $\mathcal{O}$ Ö SH STUDY $\bigcirc$ MASTER /BATH •• <u>m</u>m DINING BEDROOM 1 00: HS SHELTER SH -**[**]-AC LEDGE

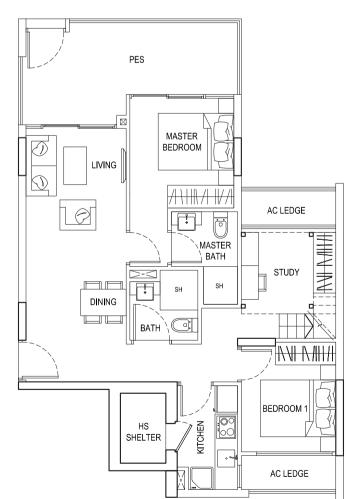


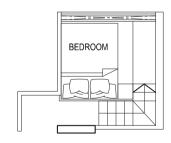


FURNITURE DECK

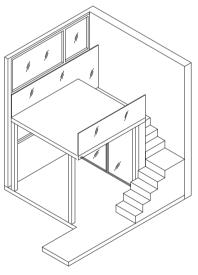
ISOMETRIC

TYPE 12D2 3 Bedroom + PES 85 sqm / 915 sqft #01-24

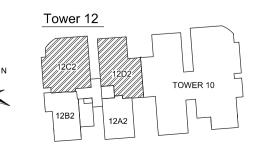




FURNITURE DECK



ISOMETRIC

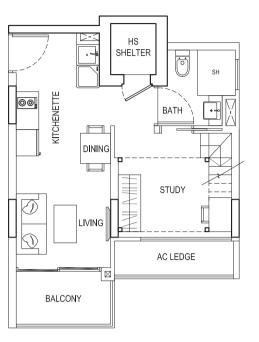


TYPE 12A

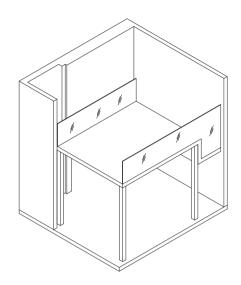
1 Bedroom 41 sqm / 441 sqft #02-21 #04-21 #03-21 #05-21

2 Bedroom

#06-21	#08-21	#12-21
#07-21	#09-21	#13-21







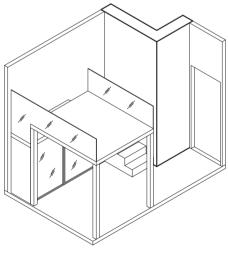
FURNITURE DECK

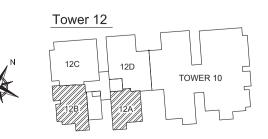
ISOMETRIC



		A	
ВЕ	DROOM		

FURNITURE DECK



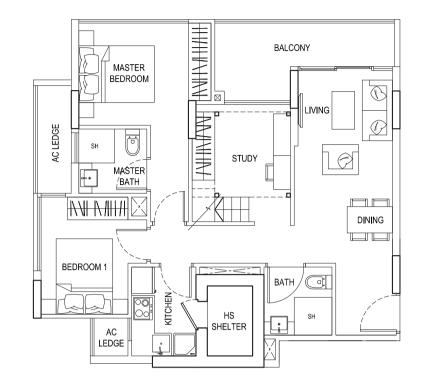


TYPE 12C

3 Bedroo	om				
79 sqm /	′ 850 sqft				
#02-23	#04-23	#06-23	#08-23	#10-23	#12-23
#03-23	#05-23	#07-23	#09-23	#11-23	#13-23

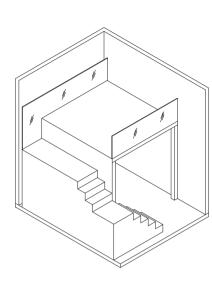
# **TYPE 12B4**

2 Bedroom 52 sqm / 560 sqft #02-22 #06-22 #10-22 #04-22 #08-22 #12-22





FURNITURE DECK

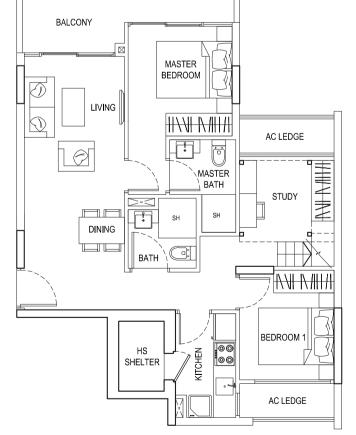


ISOMETRIC

### TYPE 12D

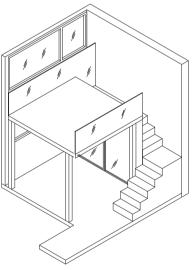
3 Bedroo				
79 sqm /	′ 850 sqft			
#02 <b>-</b> 24	#04-24	#06-24	#08-24	#12-24
#03-24	#05-24	#07-24	#09-24	#13-24



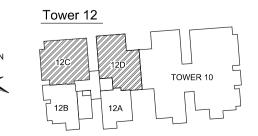




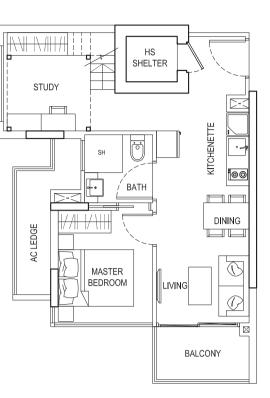
FURNITURE DECK

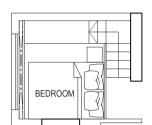


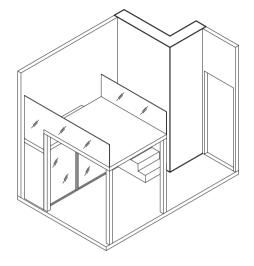
ISOMETRIC



The above plans and illustrations are subject to changes as may be approved by relevant authorities. Plans and illustrations are not drawn to scale.

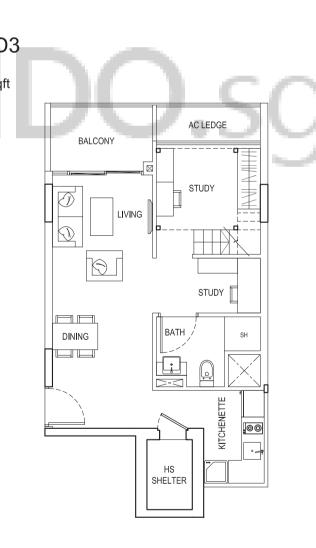






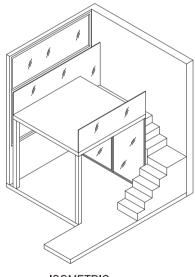
FURNITURE DECK







FURNITURE DECK

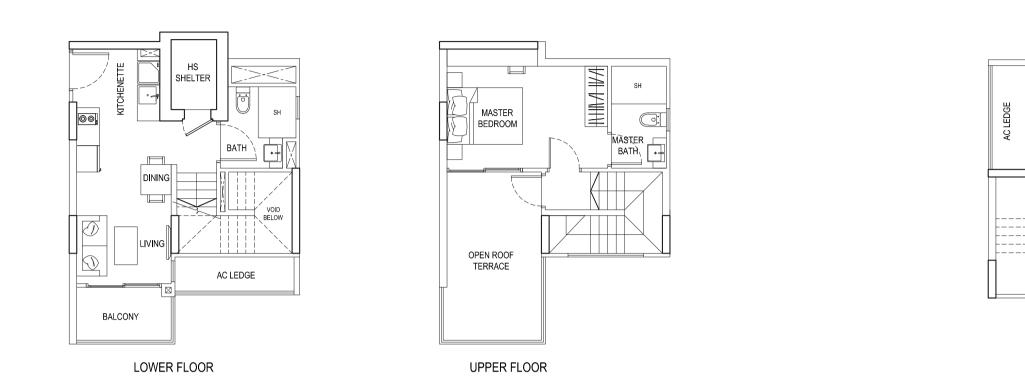




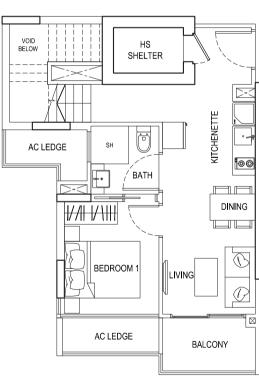


**TYPE 12A1** 1 Bedroom Penthouse 78 sqm / 840 sqft #14-21

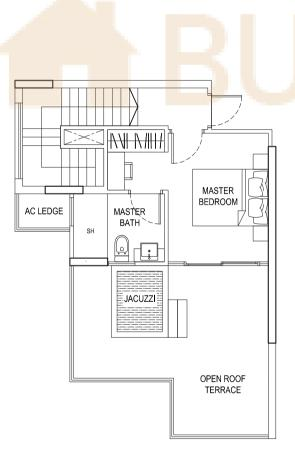
**TYPE 12C1** 3 Bedroom Penthouse 138 sqm / 1485 sqft #14-23



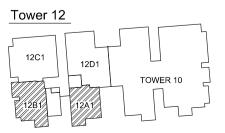
**TYPE 12B1** 2 Bedroom Penthouse 99 sqm / 1066 sqft #14-22



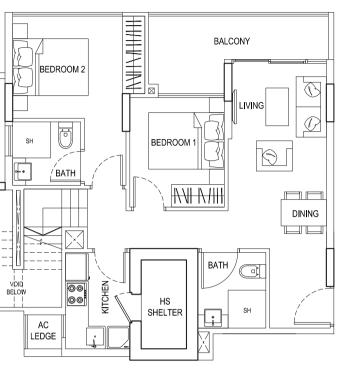
LOWER FLOOR

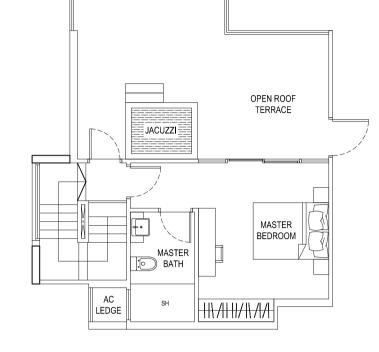


UPPER FLOOR



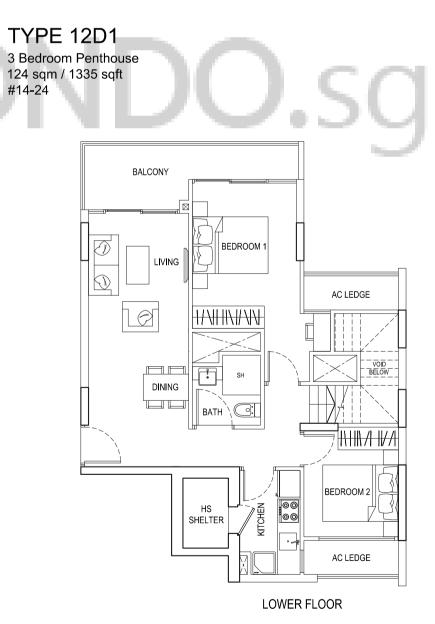
The above plans and illustrations are subject to changes as may be approved by relevant authorities. Plans and illustrations are not drawn to scale.



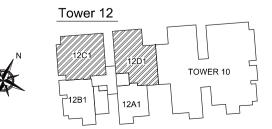


LOWER FLOOR

UPPER FLOOR



OPEN ROOF JACUZZI TERRACE AC LEDGE MASTER BEDROOM 7 MASTER CI SH ŀ



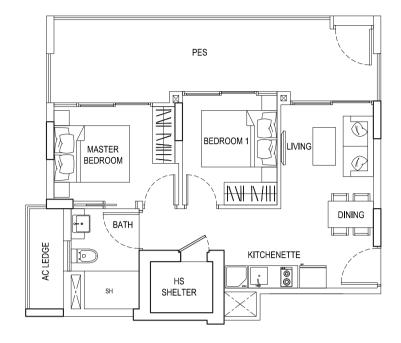
**TYPE 14A2** 1 Bedroom + PES 50 sqm / 538 sqft #01-25

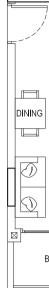


**TYPE 14C2** 2 Bedroom + PES 67 sqm / 721 sqft #01-27

# TYPE 14A

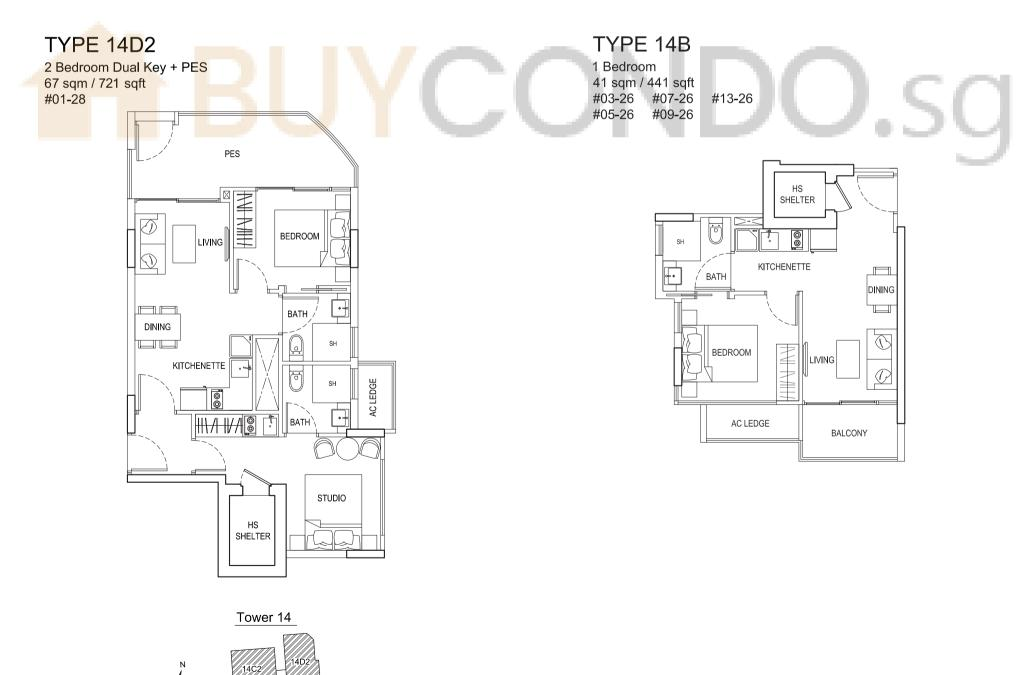
1 Bedroom 41 sqm / 441 sqft #02-25 #04-25 #03-25 #05-25





**TYPE 14B2** 1 Bedroom + PES 50 sqm / 538 sqft #01-26







TYPE	14C
------	-----

#06-25	#08-25	#10-25	#12-25	#14-25	
#07-25	#09 <b>-</b> 25	#11-25	#13-25		

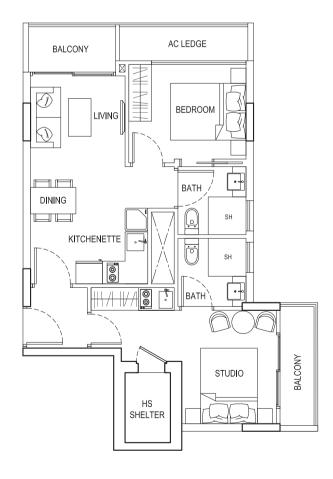
1-27
1-2

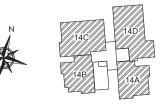




TYPE 14D

	om Dual K	еу				
63 sqm /	678 sqft					
#02 <b>-</b> 28	#04-28	#06-28	#08-28	#10-28	#12 <b>-</b> 28	#14-28
#03-28	#05-28	#07-28	#09-28	#11-28	#13-28	

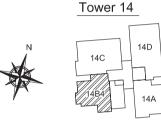




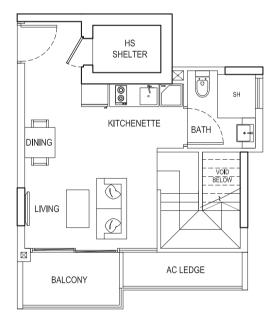
### TYPE 14B4

1 Bedroom 40 sqm / 431 sqft #02-26 #06-26 #12-26 #04-26 #08-26 #14-26

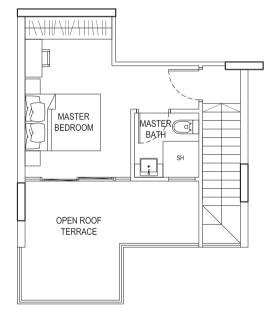




**TYPE 14A1** 1 Bedroom Penthouse 77 sqm / 829 sqft #15-25

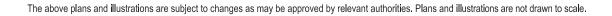


LOWER FLOOR



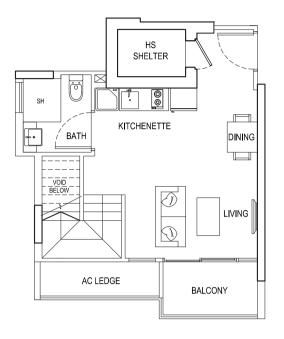
UPPER FLOOR

Tower 14 14C1



**TYPE 14C1** 2 Bedroom Penthouse 108 sqm / 1163 sqft #15-27





LOWER FLOOR



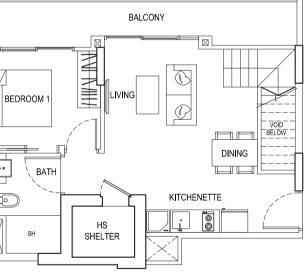
F

MASTER BATH

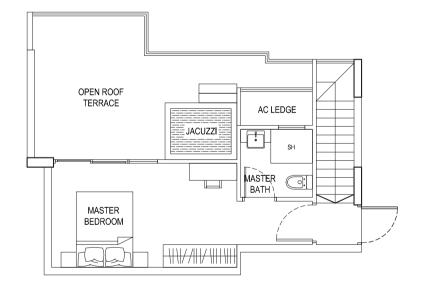
MASTER BEDROOM

OPEN ROOF TERRACE

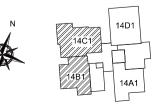




LOWER FLOOR

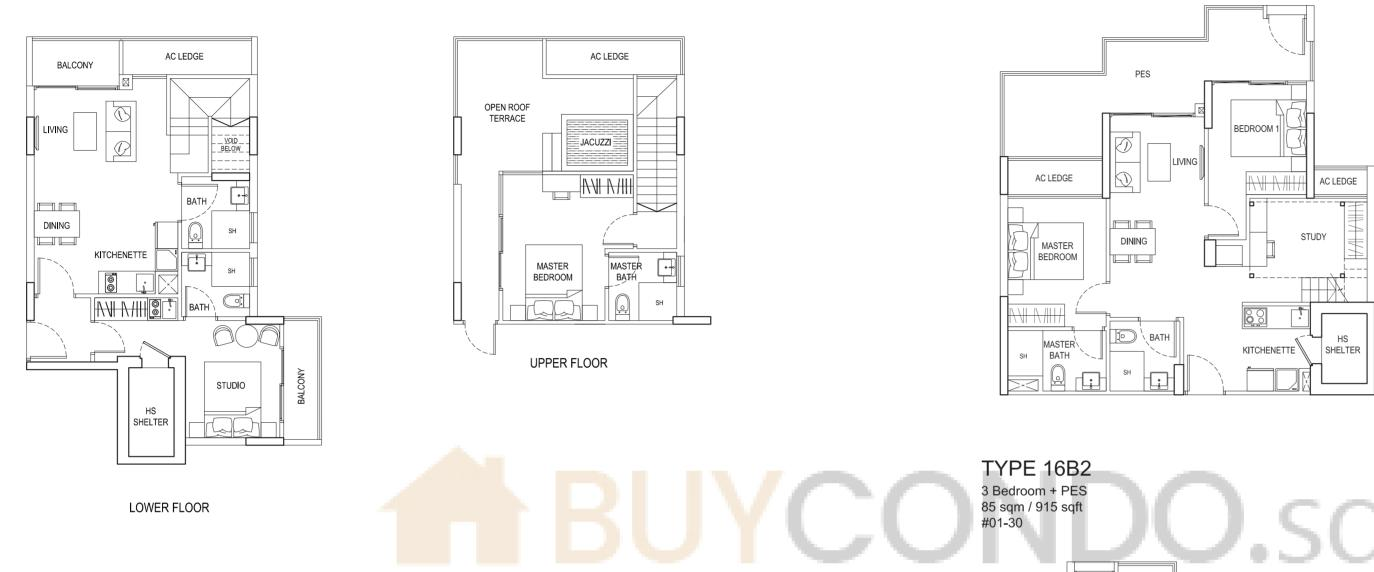


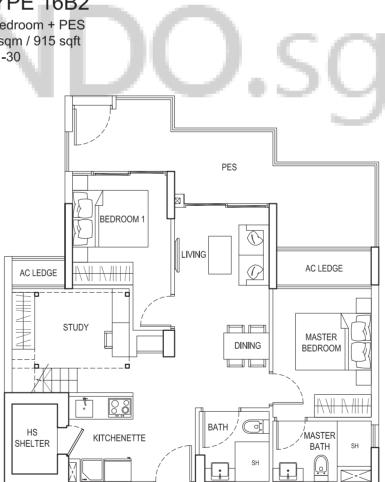
Tower 14



TYPE 14D1 2 Bedroom Dual Key Penthouse 108 sqm / 1163 sqft #15-28

TYPE 16A2 3 Bedroom + PES 85 sqm / 915 sqft #01-29



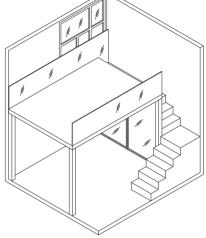


Tower 14





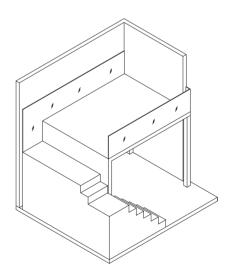
FURNITURE DECK

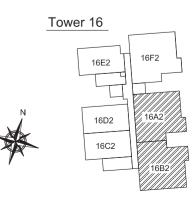


ISOMETRIC



FURNITURE DECK





TYPE 16A

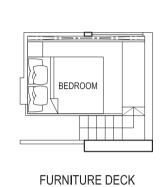
3 Bedroom	
74 sqm / 797 sqft	
#02.20 #04.20 #06.20	

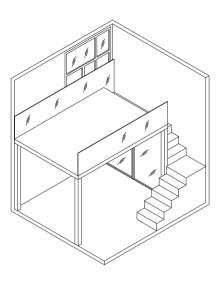
#02-29	#04-29	#06-29	#08-29	#12-29
#03-29	#05-29	#07 <b>-</b> 29	#09-29	#13-29

### TYPE 16C

1 Bedroom 41 sqm / 441 sqft



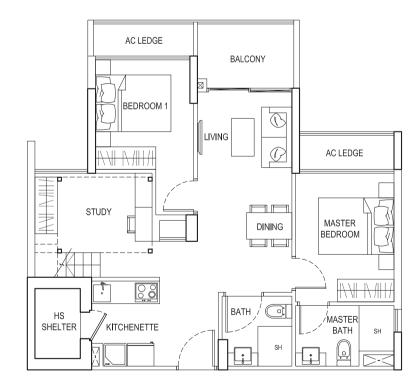




ISOMETRIC

## TYPE 16B

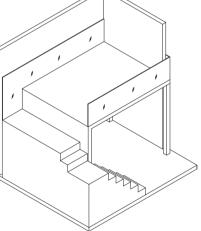
3 Bedroo	om				
74 sqm /	797 sqft				
#02-30	#04-30	#06-30	#08-30	#10-30	#12-30
#03-30	#05-30	#07-30	#09-30	#11-30	#13-30





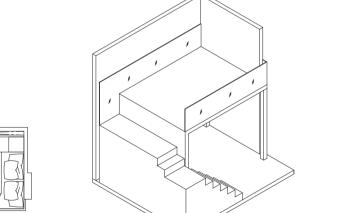


FURNITURE DECK

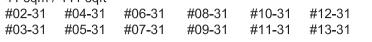


ISOMETRIC

Tower 16

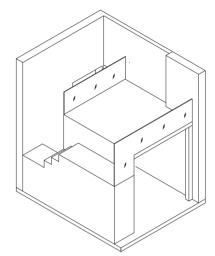


۴. 00



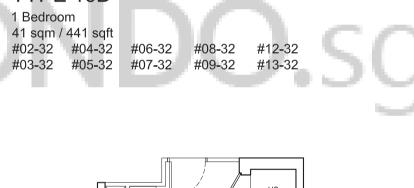








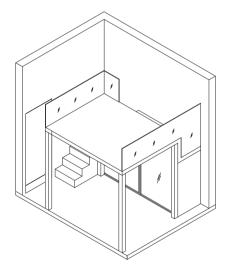


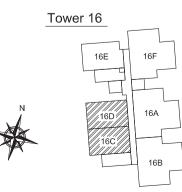






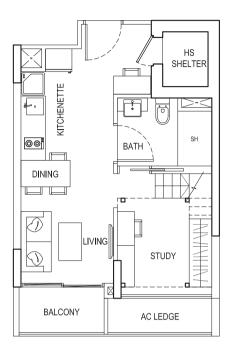
FURNITURE DECK

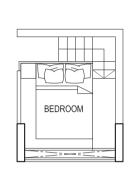




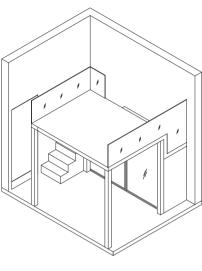
TYPE 16E

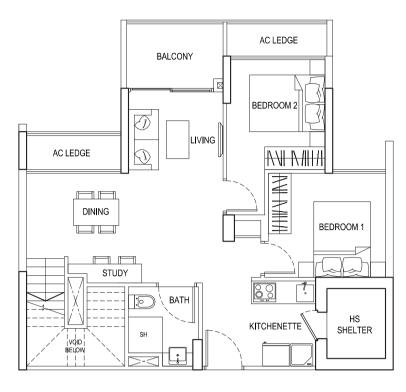
1 Bedroc	om				
41 sqm /	441 sqft				
#02-33	#04-33	#06-33	#08-33	#10-33	#12-33
#03-33	#05-33	#07-33	#09-33	#11-33	#13-33





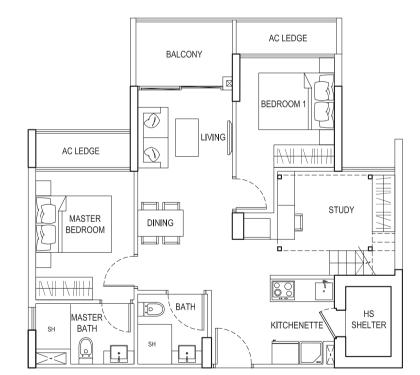
FURNITURE DECK



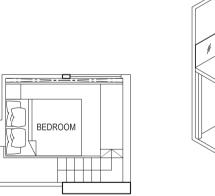


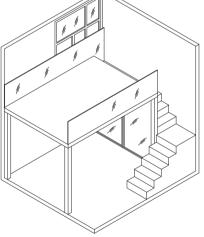
TYPE 16F

3 Bedroo 73 sqm /	om 786 sqft				
#02-34	#04-34	#06-34	#08-34	#10-34	#12-34
#03-34	#05-34	#07-34	#09-34	#11-34	#13-34



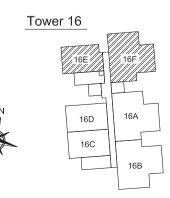


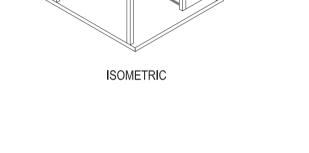


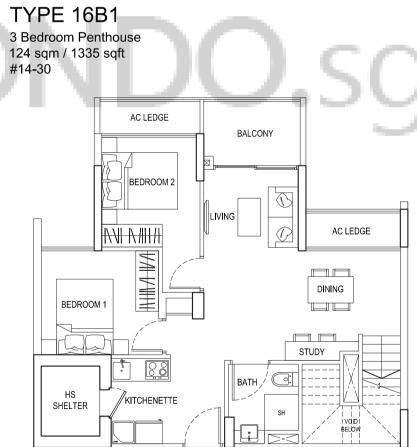


FURNITURE DECK

ISOMETRIC







**TYPE 16A1** 3 Bedroom Penthouse 124 sqm / 1335 sqft #14-29

LOWER FLOOR



MASTER BATH

••

SH

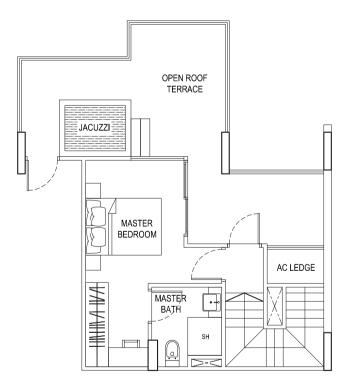
OPEN ROOF TERRACE

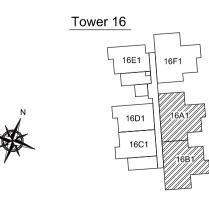
AC LEDGE

JACUZZI

MASTER BEDROOM

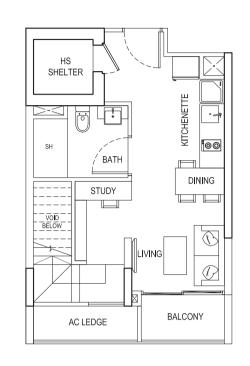




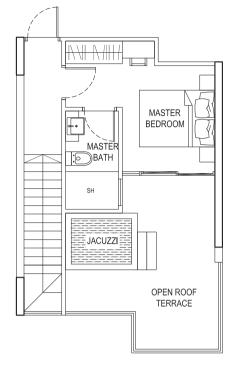


**TYPE 16C1** 1 Bedroom Penthouse 80 sqm / 861 sqft #14-31

**TYPE 16E1** 1 Bedroom Penthouse 80 sqm / 861 sqft #14-33



LOWER FLOOR



UPPER FLOOR





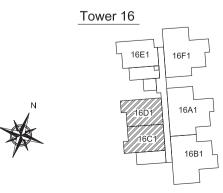


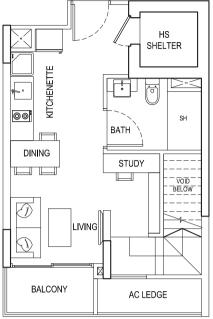


LOWER FLOOR

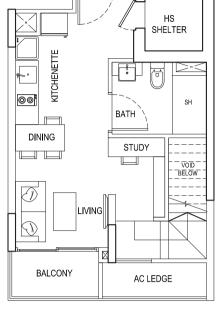


UPPER FLOOR

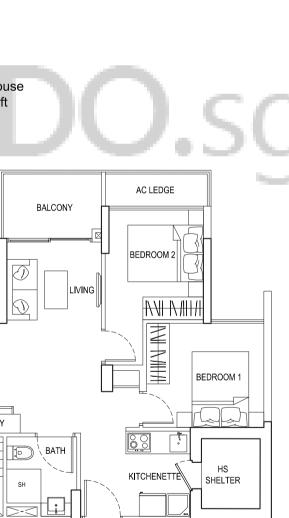




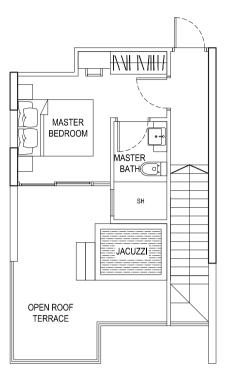
LOWER FLOOR



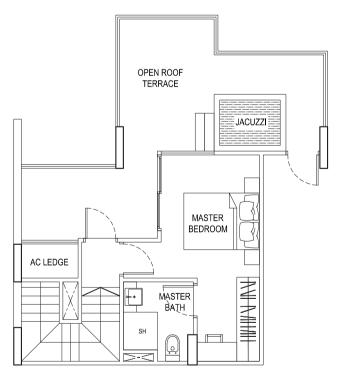


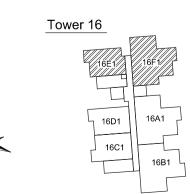


LOWER FLOOR

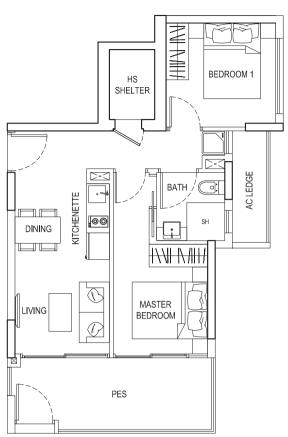


UPPER FLOOR

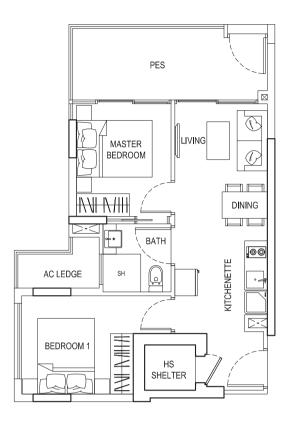




**TYPE 18A2** 2 Bedroom + PES 59 sqm / 635 sqft #01**-**35



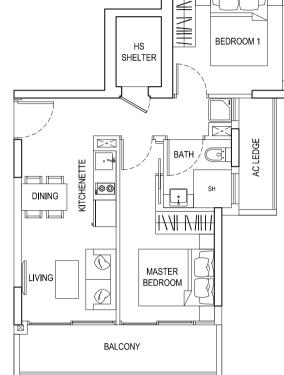


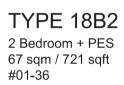


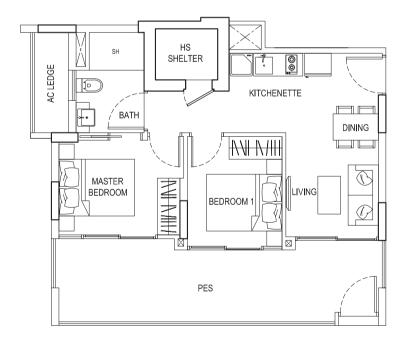
TYPE 18A

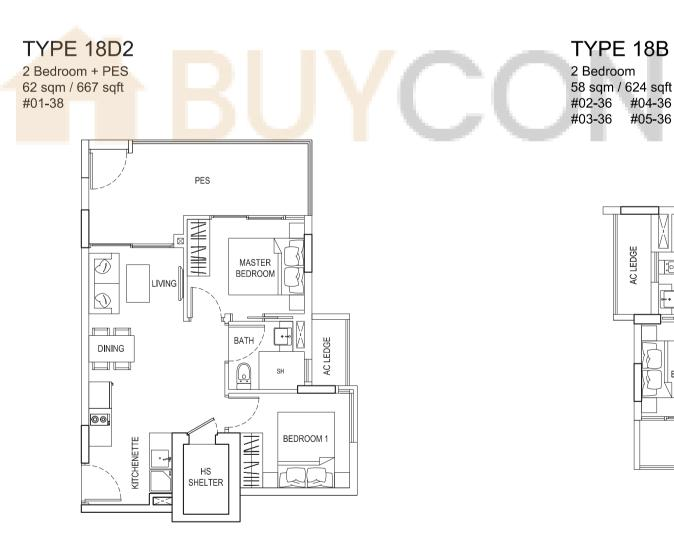
2 Bedroom 56 sqm / 603 sqft #02-35 #04-35

AC LEDGE

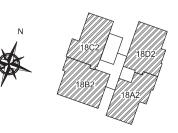






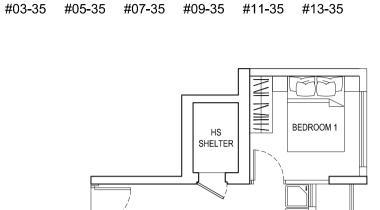


Tower 18

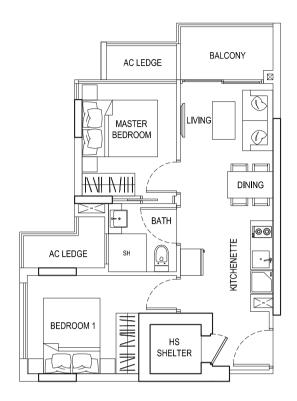


TYPE 18C	
2 Bedroom	
51 sqm / 549 sqft	

#03-37 #07-37 #11-37 #05-37 #09-37 #13-37

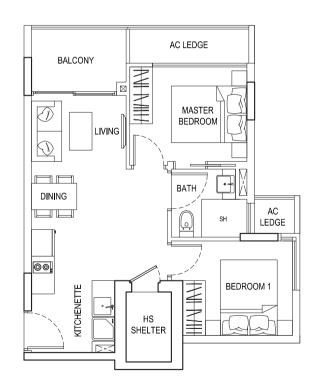


#06-35 #08-35 #10-35 #12-35 #14-35

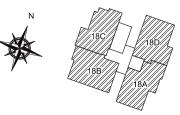


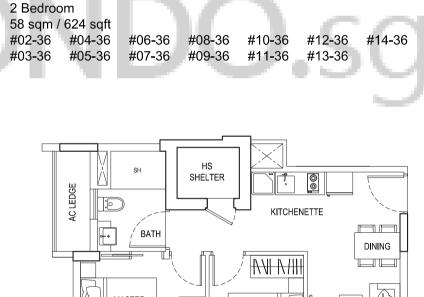
TYPE 18D

2 Bedroc	m					
55 sqm /	592 sqft					
#02-38	#04 <b>-</b> 38	#06-38	#08-38	#10-38	#12-38	#14-38
#03-38	#05-38	#07-38	#09-38	#11-38	#13-38	



Tower 18





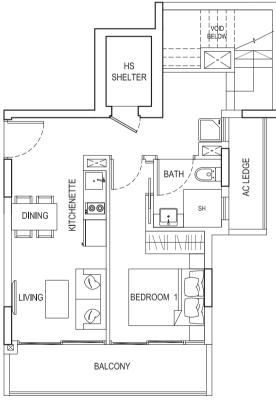
 $\mathbb{O}$ MASTER BEDROOM LIVING BEDROOM 1 BALCONY BALCONY AC LEDGE

### **TYPE 18C4**

2 Bedroom 51 sqm / 549 sqft #02-37 #06-37 #10-37 #14-37 #04-37 #08-37 #12-37

#### BALCONY $\bigcirc$ LIVING MASTER BEDROOM $\bigcirc$ AC LEDGE mп DINING **•••** BATH 00 SH BEDROOM 1 HS SHELTER





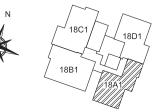
LOWER FLOOR



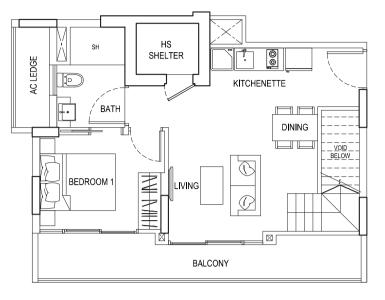
Tower 18

UPPER FLOOR

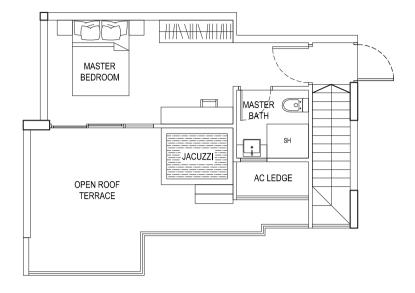
Tower 18



**TYPE 18B1** 2 Bedroom Penthouse 108 sqm / 1163 sqft #15-36

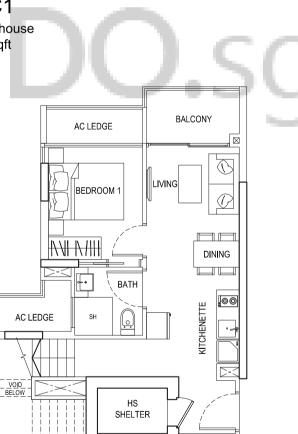


**TYPE 18C1** 2 Bedroom Penthouse 98 sqm / 1055 sqft #15-37

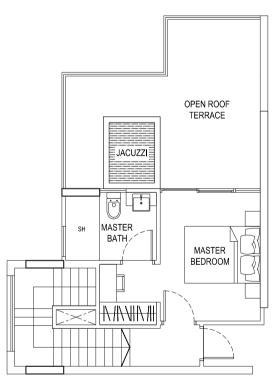


LOWER FLOOR

UPPER FLOOR



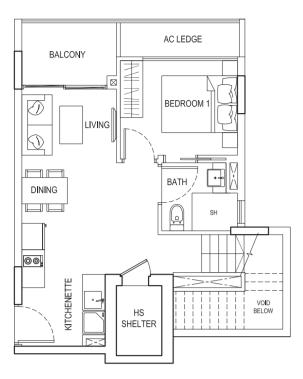
LOWER FLOOR

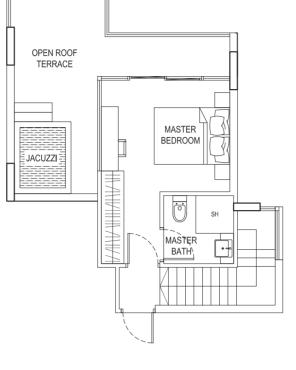


Tower 18

TYPE 18D1 2 Bedroom Penthouse 94 sqm / 1012 sqft #15-38

TYPE 20A2 4 Bedroom + PES 105 sqm / 1130 sqft #01-39



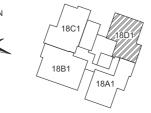


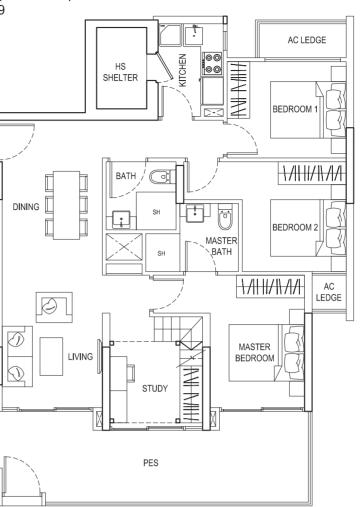
LOWER FLOOR

UPPER FLOOR

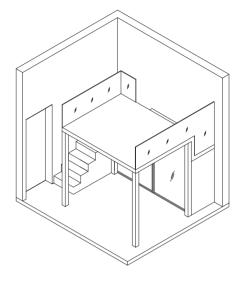
(M) BEDROOM 1 ••• AC LEDGE

Tower 18



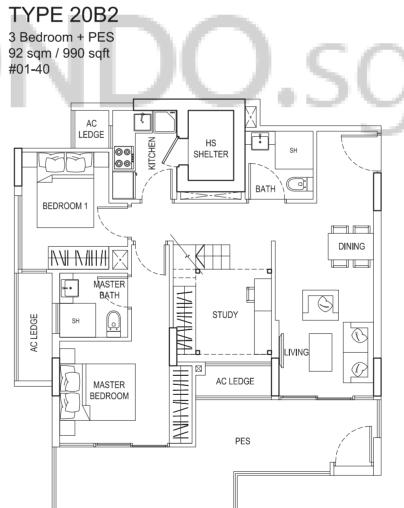






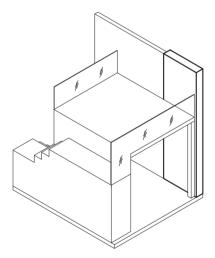
FURNITURE DECK

ISOMETRIC





FURNITURE DECK

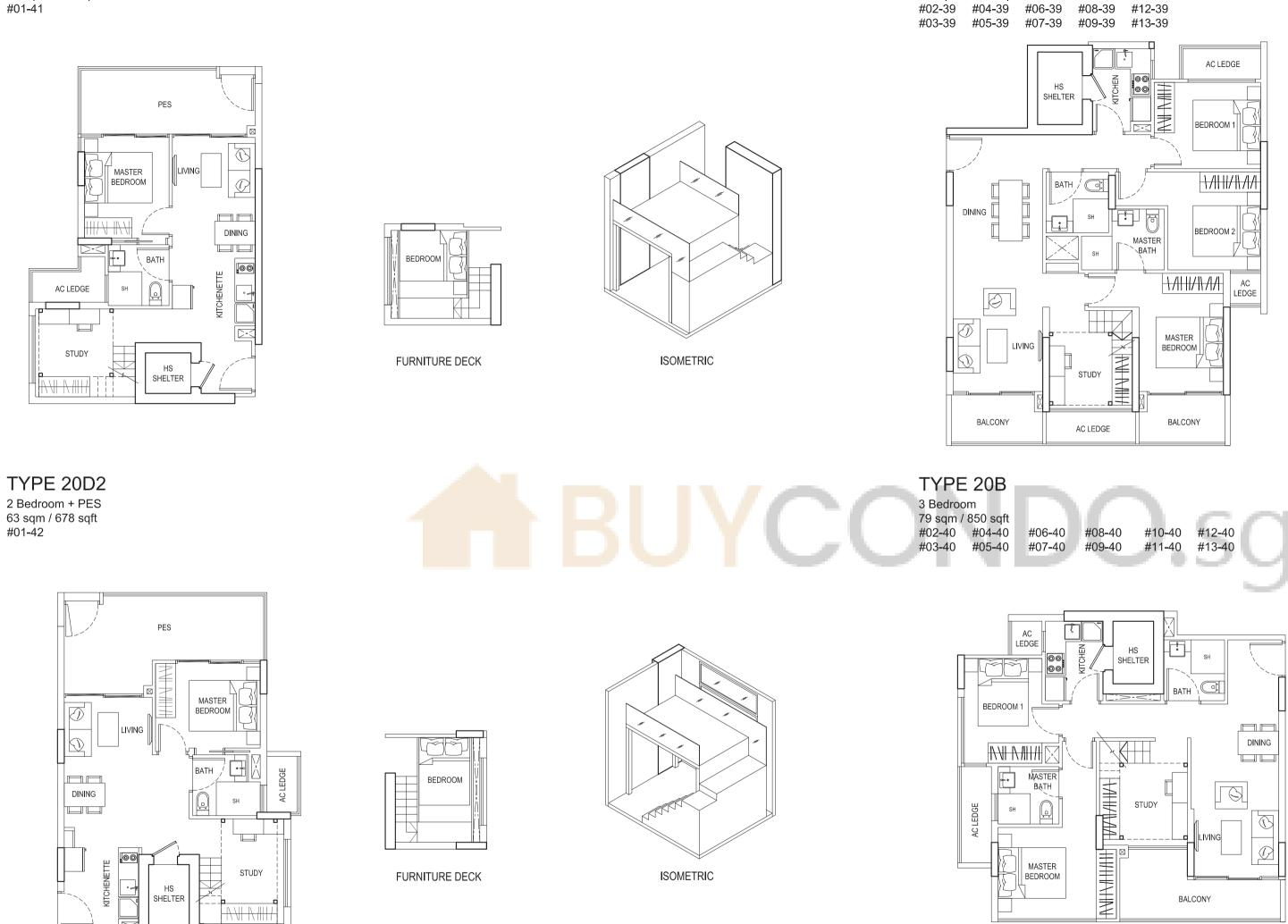


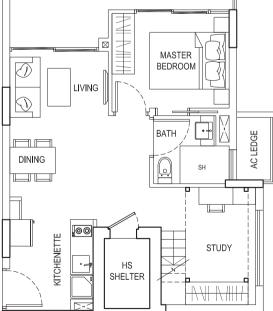
Tower 20  $\wedge$ 20D2 TOWER 22

TYPE 20C2 2 Bedroom + PES 56 sqm / 603 sqft #01-41

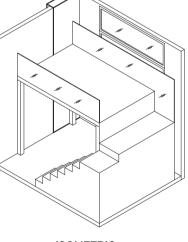
## TYPE 20A

4 Bedroom 97 sqm / 1044 sqft

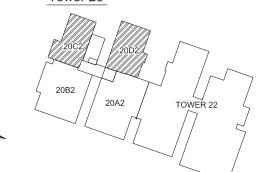




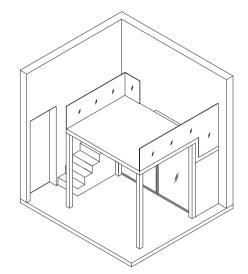




Tower 20





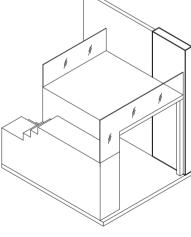


FURNITURE DECK

ISOMETRIC



FURNITURE DECK



ISOMETRIC

TOWER 22

#### TYPE 20C

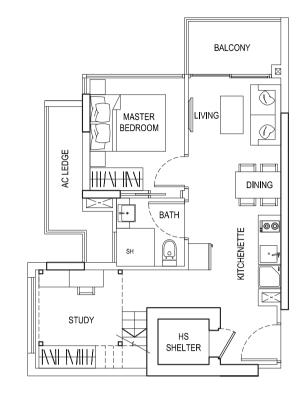
2 Bedroom 51 sqm / 549 sqft #03-41 #07-41 #11-41 #05-41 #09-41 #13-41

#### BALCONY AC LEDGE MASTER BEDROOM LIVING P DINING •• BATH 00 AC LEDGE STUDY HS SHELTER

BEDROOM

FURNITURE DECK

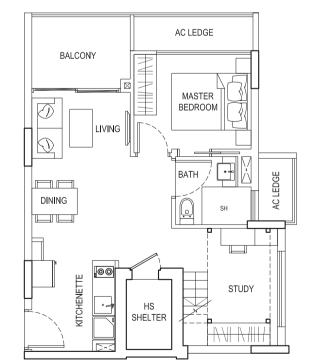
ISOMETRIC

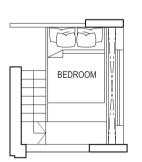


# TYPE 20D

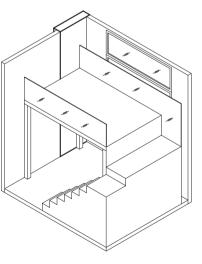
2 Bedroo 57 sqm /				
#02-42	#04-42	#06-42	#08-42	#12-42
#03-42	#05-42	#07-42	#09-42	#13-42





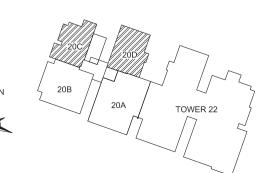


FURNITURE DECK



ISOMETRIC

Tower 20

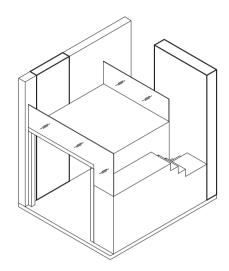


### TYPE 20C4

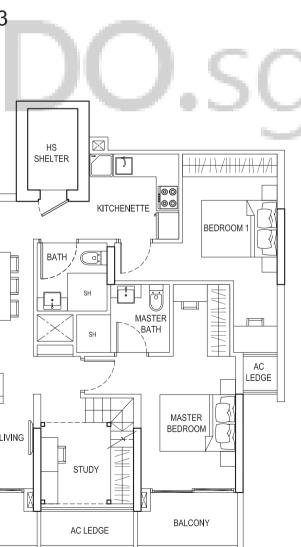
2 Bedroom 52 sqm / 560 sqft #02-41 #06-41 #10-41 #04-41 #08-41 #12-41





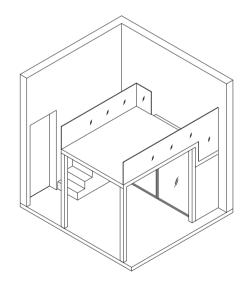


ISOMETRIC

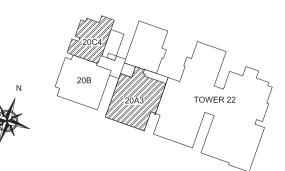


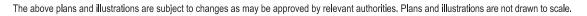


FURNITURE DECK



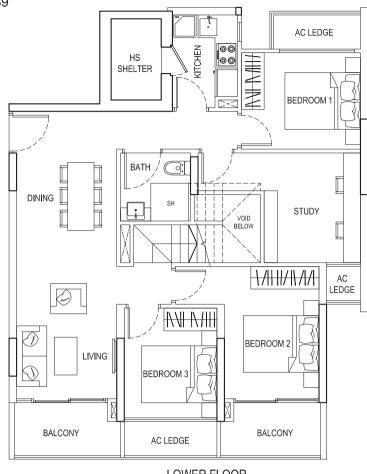
ISOMETRIC





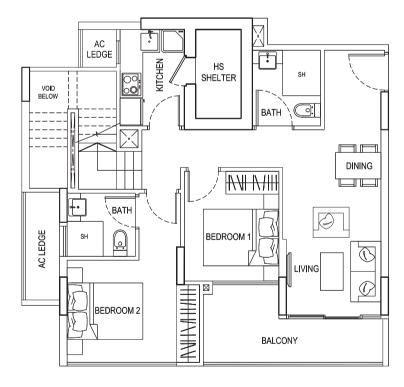
### **TYPE 20A1**

4 Bedroom Penthouse + Study Room 155 sqm / 1668 sqft #14-39

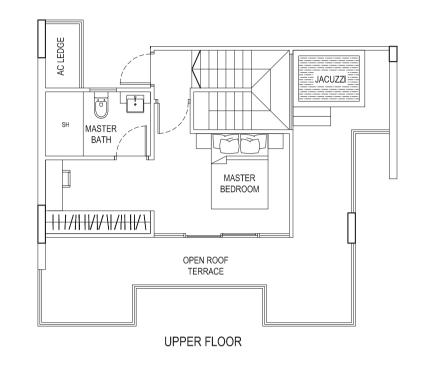


LOWER FLOOR





LOWER FLOOR



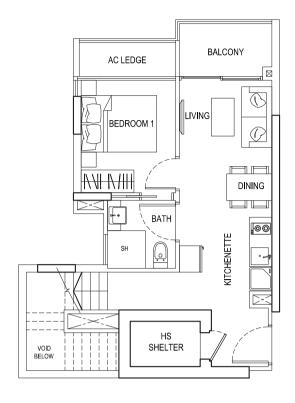
AC LEDGE SH MASTER . BATH MASTER o**- \*** BEDROOM JACUZZI \_\_\_\_\_ OPEN ROOF TERRACE

UPPER FLOOR

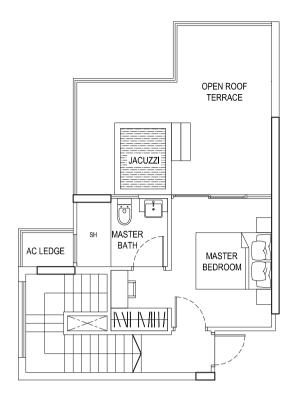
Tower 20

TOWER 22

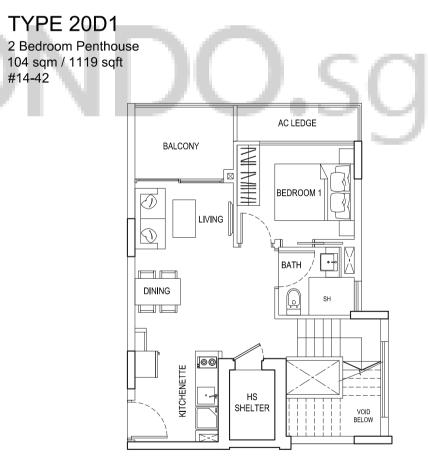
**TYPE 20C1** 2 Bedroom Penthouse 97 sqm / 1044 sqft #14-41



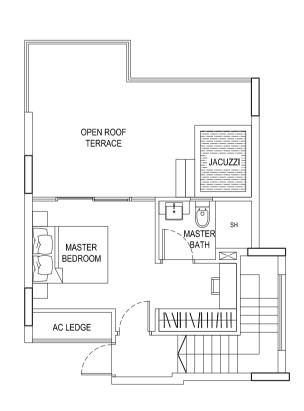
LOWER FLOOR



UPPER FLOOR



LOWER FLOOR



UPPER FLOOR

TOWER 22 20A1

TYPE 22A2 2 Bedroom + PES 63 sqm / 678 sqft #01**-**43

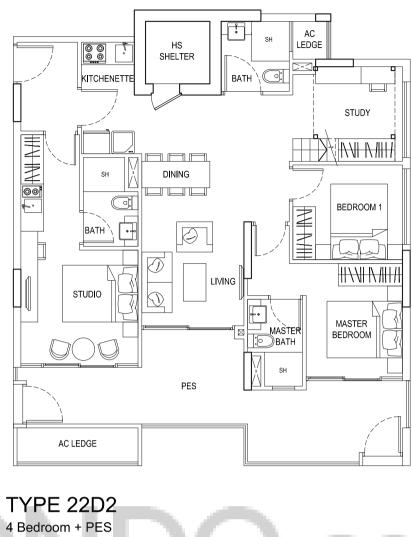
#### PES MASTER BEDROOM $\bigcirc$ = **LIVING** (f) J F BATH DGE DINING ACL SH STUDY HS SHELTER 1/



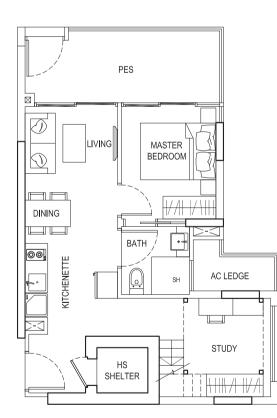
FURNITURE DECK

ISOMETRIC

**TYPE 22C2** 4 Bedroom Dual Key + PES 114 sqm / 1227 sqft #01-45

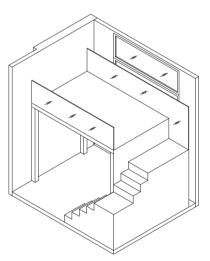


**TYPE 22B2** 2 Bedroom + PES 56 sqm / 603 sqft #01-44

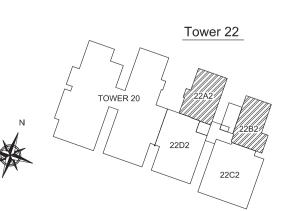


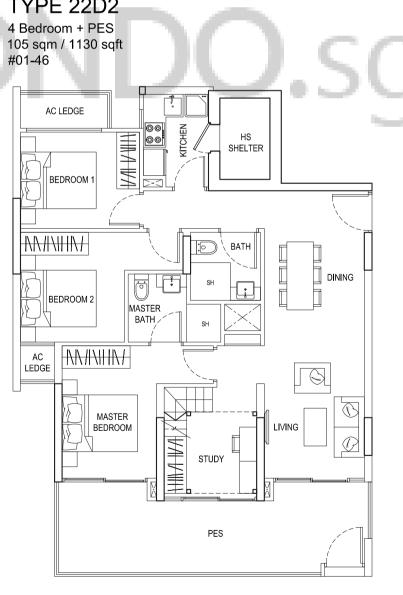


FURNITURE DECK



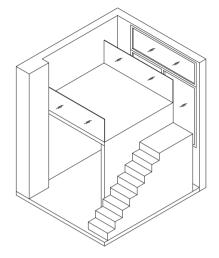
ISOMETRIC







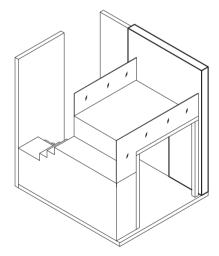
FURNITURE DECK



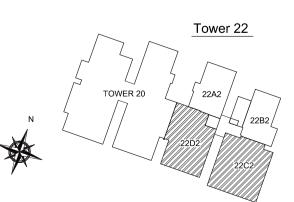
ISOMETRIC

 $\overline{}$ BEDROOM

FURNITURE DECK



ISOMETRIC



The above plans and illustrations are subject to changes as may be approved by relevant authorities. Plans and illustrations are not drawn to scale.

TYPE 22A

2 Bedroom					
57 sqm /	614 sqft				
#02 <b>-</b> 43	#04 <b>-</b> 43	#06-43	#08-43	#12-43	
#03-43	#05-43	#07 <b>-</b> 43	#09-43	#13-43	

# TYPE 22C

4 Bedroom

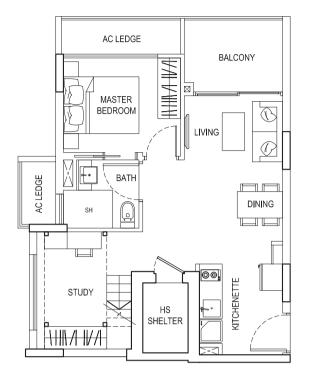
AC LEDGE

BEDROOM 1

AN/INHIN/

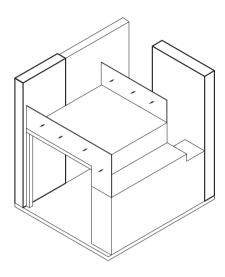
AC LEDGE

BEDROOM 2

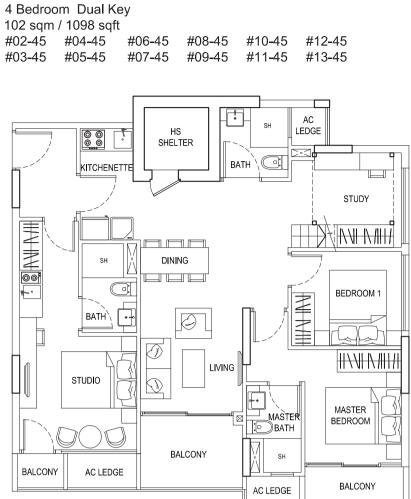


1 al BEDROOM

FURNITURE DECK

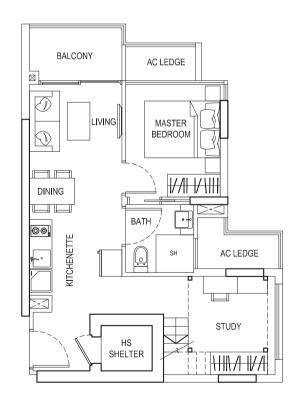


ISOMETRIC



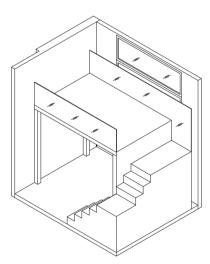
# TYPE 22B

2 Bedroom 51 sqm / 549 sqft #03-44 #07-44 #11-44 #05-44 #09-44 #13-44

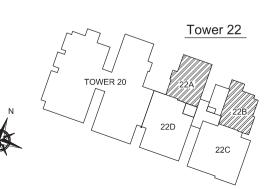




FURNITURE DECK

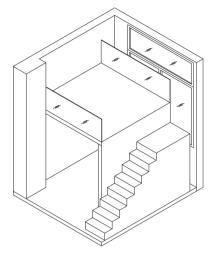


ISOMETRIC

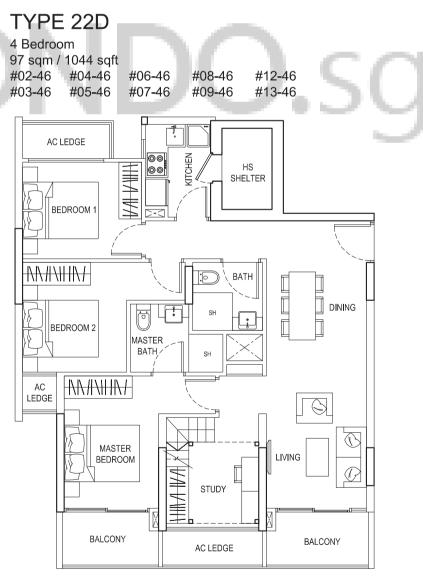




FURNITURE DECK

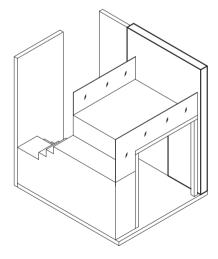


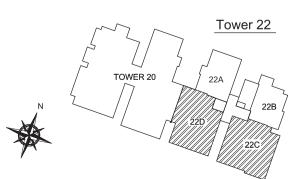
ISOMETRIC





FURNITURE DECK

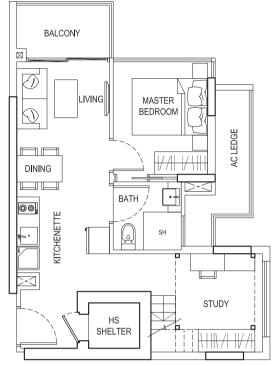




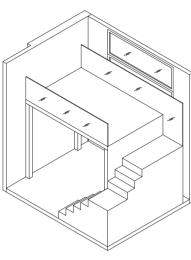
#### **TYPE 22B4**

#10-46 #11**-**46

2 Bedroom 52 sqm / 560 sqft #02-44 #06-44 #10-44 #04-44 #08-44 #12-44

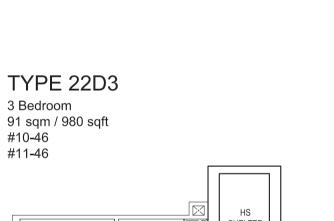


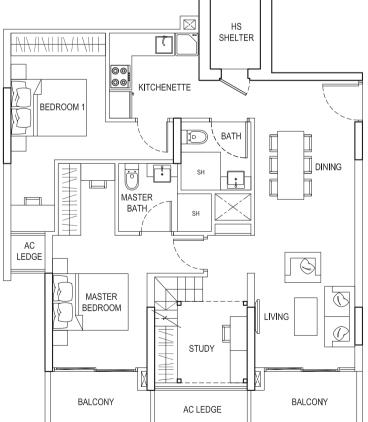


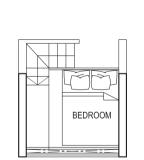


FURNITURE DECK

**TYPE 22B1** 2 Bedroom Penthouse 97 sqm / 1044 sqft #14-44

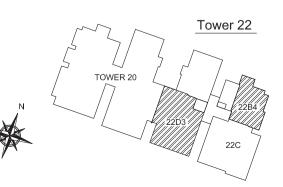







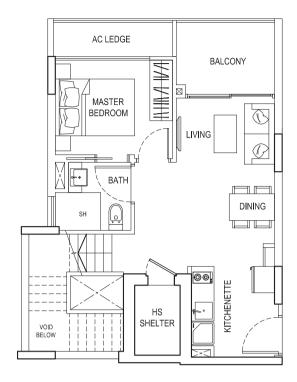
FURNITURE DECK

ISOMETRIC

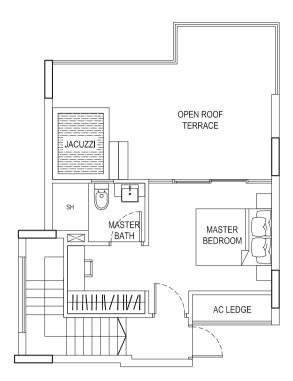




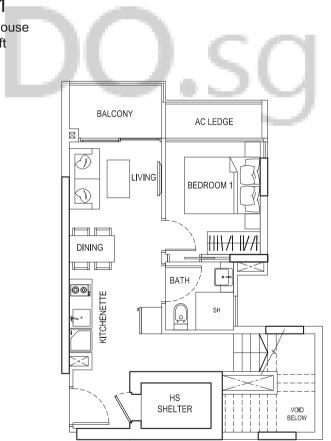
TYPE 22A1 2 Bedroom Penthouse 104 sqm / 1119 sqft #14-43



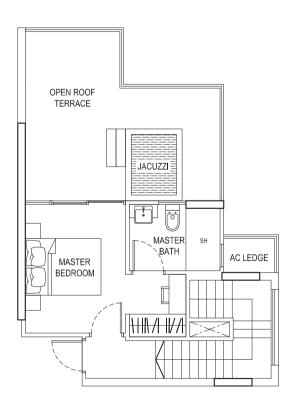
LOWER FLOOR

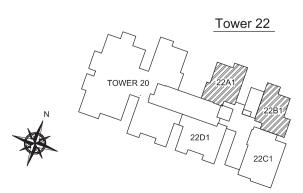


UPPER FLOOR



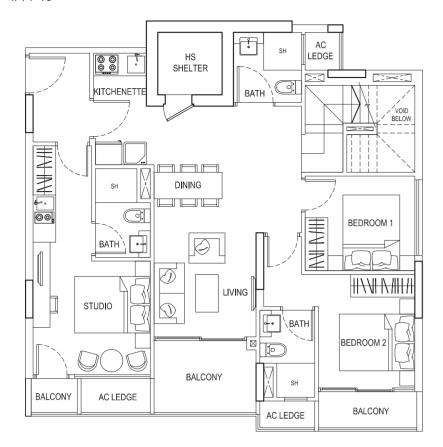
LOWER FLOOR





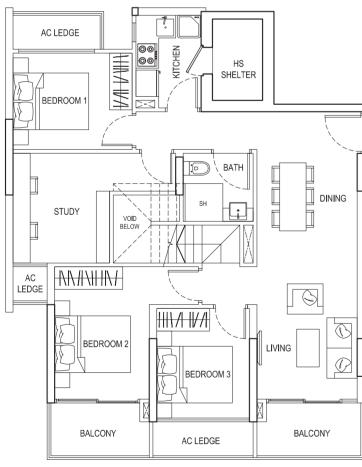
**TYPE 22C1** 

5 Bedroom Dual Key Penthouse 173 sqm / 1862 sqft #14-45

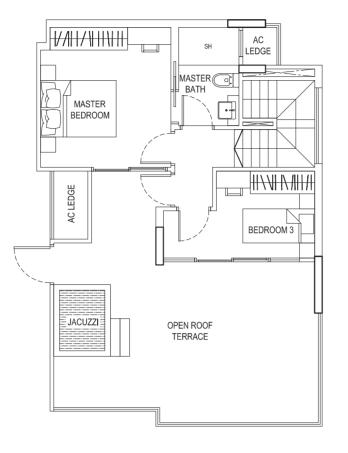


LOWER FLOOR



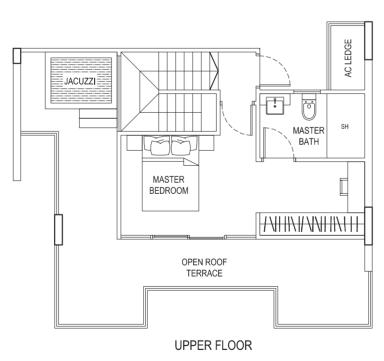


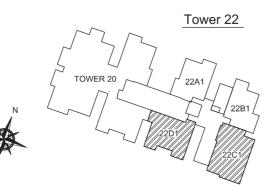
LOWER FLOOR



**UPPER FLOOR** 

RIVCC





#### **RESIDENTIAL SPECIFICATIONS**

- 1) FOUNDATION
- 2) SUPERSTRUCTURE
- 3) WALLS
- concrete and/or dry wall
- 4) ROOF Reinforced concrete roof and/or insulated metal roofing system with appropriate waterproofing
- 5) CEILING a) Apartment Units i) Living/Dining, Bedroom, Kitchenette/Kitchen, Bathroom: False ceiling and/or skim coat with emulsion paint ii) Household Shelter, Balcony and PES: Skim coat with emulsion
- paint emulsion paint
- 6) FINISHES a) Walls
  - i) Apartment Units Living/Dining, Bedroom, Balcony, Private Roof Terrace, PES, Household shelter and Kitchenette: Cement and sand plaster and/or skim coat with emulsion paint up to false ceiling height and/or exposed area only
  - ii) Common Area Internal Walls
  - area only
  - External Walls
- Note : All wall finishes to exposed surfaces only b) Floors Apartment Units
- Living, Dining, Kitchen, Kitchenette: Marble and/or compressed marble with skirting Bedroom: Timber strips with skirting Private Staircase: Timber strips with skirting Private Roof Terrace, Balcony, PES and Household shelter: Ceramic and/or homogeneous tiles Bathroom: Ceramic and/or homogeneous tiles (Glazed tiles for non-shower area)
- Common Area Internal Floors Lift Lobbies: Ceramic and/or homogenous tiles Escape Staircase: Cement and sand screed and/or ceramic and/or ogenous tiles Other Areas: Cement and sand screed and/or ceramic and/or homogeneous tiles External Floors
- Swimming Pools: Mosaic and/or homogenous tiles Other Areas: Cement and sand screed and/or ceramic and/or homogeneous tiles Note: All floor finishes to exposed surfaces only
- 7) WINDOWS Powder coated aluminum and/or uPVC framed glass windows All glazing with plain and/or tinted float and/or tempered and/or laminated glass Bathroom windows using frosted glass where applicable Note: Colour of frames and glass is subject to Architect's selection
- 8) DOORS
- a) From Living to Private roof terrace, PES and balcony shall be powder coated aluminum door and/or uPVC framed glass door e) Household Shelter shall be light steel protective door according to
- Competent Authority's requirem
- Note: Good quality ironmongery provided to doors 9) SANITARY FITTINGS
- a) Master Bathroom (where applicable) One shower screen with shower mixer and rain shower
- One pedestal water closet One mirror
- One paper holder One towe rai
- b) Common Bathroom One shower screen with shower mixer and rain shower One vanity counter complete with wash basin and tap mixer

  - One pedestal water One mirror One paper holder
  - One towel rail
- c) Studio Bathroom (where applicable)
- One shower screen with shower mixe One vanity counter complete with wash basin and tap mixer
- One pedestal water closet One mirror
- One paper holder One towel rail
- d) Kitchen One kitchen sink
- One kitchen sink lever and tap

# Specifications

Concrete bore foundation and/or reinforced concrete pile foundation

- Reinforced concrete structure and/or steel structure
- a) External Wall: Reinforced concrete and/or brickwall and/or pre-cast concrete b) Internal Wall: Reinforced concrete and/or brickwall and/or pre-cast
- b) Common Area
   i) Lift Lobbies, Escape Staircases and Other Areas: Skim coat with

- Bathroom and Kitchen: Ceramic and/or homogeneous tiles laid up to false ceiling height and/or exposed area only
- Lift Lobbies: Ceramic and/or homogenous tiles at lift entrance area laid up to false ceiling and/or exposed area only Escape Staircase: Cement and sand plaster and/or skim coat with emulsion paint up to false ceiling height and/or exposed
- Other Areas: Cement and sand plaster and/or skim coat with
- emulsion paint up to false ceiling height and/or exposed area
- All Areas: Cement and sand plaster and/or skim coat with emulsion

- Pool Deck: Ceramic and/or homogenous tiles
- a) Main entrance shall be approved fire-rated timber door
- Bedrooms and bathrooms shall be timber door Kitchen shall be timber door with viewing panel
- One vanity counter complete with wash basin and tap mixer

- 10) ELECTRICAL INSTALLATION a) Refer to Electrical Schedule for details
- b) All electrical wiring are concealed in conduits/trunkings wherever possible
- 11) SCV / TELEPHONE
- SCV and telephone outlets will be provided for living/dining areas and/or bedrooms and/or household shelter. Subscription charges shall be borne by Purchaser
- 12) LIGHTNING PROTECTION Lightning protection system is provided in accordance with Singapore Standard CP
- 13) PAINTING a) Internal walls & ceiling: Emulsion paint
   b) External walls: Sprayed textured coating and/or emulsion paint
- 14) WATER PROOFING Waterproofing shall be provided to floor of kitchen, kitchenette, bathroom balcony, open roof terrace, private enclosed space, swimming pool and reinforced concrete roof where applicable
- 15) DRIVEWAY AND CARPARK Tiles and/or cement and sand screed and/or perforated concrete slab and/or tarmac and/or selected pavers to driveways and carparks.
- 16) RECREATIONAL FACILITIES a) Children Playground
- b) Children Poo Spa Poo
- Jacuzzi
- Recreational Deck Swimming Pool
- Pavilion
- Aqua Bed Sun Cabana
- Outdoor Lounge
- BBQ Area
- Meeting and Reading Pod
- m) Clubhouse with Lounge, Function Room and Changing Room n) Gymnasium Room
- Tennis Court Jogging Route
- Outdoor Fitness Station
- Landscaped themed garden and area

#### 17) ADDITIONAL ITEMS

- a) Kitchen Cabinets and Appliances: Solid surface counter top with high and low kitchen cabinets, kitchen sink with mixer, built-in cooker hood & induction hob and microwave oven b) Bedroom Wardrobe: Built-in wardrobes complete with sliding door
- to all bedrooms c) Air-conditioners
- Wall-mounted air-conditioning system provided to living and dining area ii) Wall-mounted air-conditioning system provided to all bedroom
- and study room d) Hot Water Provision: Hot water supply provided to every bathroom
- and kitchen Mechanical Ventilation Exhaust Fan: Mechanical ventilation exhaust fan system provided to bathroom, where applicable, according to the Competent Authority's requirements
- Security System:
- i) Auto car barrier to main gate
  ii) Access control system at designated common areas and entrances
  iii) Audio intercom from all unit to main and side gate g) Fire Sprinkler System: Fire sprinkler system provided to basemen
- carpark and multi-storey carpark An and the manage of the park and the private Roof Terrace: Reinforced concrete parapet wall and/or laminated tempered glass with polished
- stainless steel hand railing i) Private Enclosed Space, Balcony and Private Roof Terrace: One water
- tap provided

#### NOTES: Marble & Granite

- Marble and granite are natural stone materials containing veins with tonality differences. There will be colour and markings caused by their tonality differences. There will be colour and markings caused by men-complex mineral composition and incorporated impurities. While such materials can be pre-selected before installation, this non-conformity in the marble or granite as well as non-uniformity between pieces hence cannot be totally avoided. Granite tiles are pre-polished before laying and care has been taken for their installation. However granite, being a much harder material than marble cannot be re-polished after installation. Hence, some differences may be felt at the joints. The tonality and pattern of the marble or granite selected and installed shall be subject to availability.
- Timber strips are natural materials containing grain/veins and tonal differences. Thus it is not possible to achieve total consistency of colour
- and grain/veins in its selection and installation iii) Wardrobe, Kitchen Cabinets, Fan Coil Units, Electrical Points, Door Swing Positions and Plaster Ceiling Boards Layout and location of wardrobes, kitchen cabinets, fan coil units, electrical
- points, door swing positions and plaster ceiling boards are subject to Architect's sole discretion and final design iv) Air-Conditioning
- Air-Conditioning system has to be maintained and cleaned on a regular basis by the Purchaser. This includes and not limited to the cleaning of filters, clearing the condensate pipes and charging of gas to ensure good working condition of the system
- v) Cable Television and/or Internet Access The Purchaser is liable to pay annual fee, subscription fee and such other fees to the StarHub Cable Vision Ltd (SCV) and/or Internet Service Providers (ISP) or any other relevant party or any other relevant authorities. The Vendor is not responsible to make arrangements with any of the said parties for the service connection for their respective subscription channels and/or Internet access vi) Mechanical Ventilation Exhaust Fan System
- The mechanical ventilation exhaust fan system (if any) has to be maintained and cleaned on a regular basis by the Purchaser to ensure good working condition of the system vii) Glass
- Glass is widely used in residential developments and may break and/or shatter due to accidental knocks or other causes. In addition, glass is a manufactured material and the Purchaser may wish to note that it may not be 100% free from impurities. These impurities may on rare occasion cause spontaneous glass breakage in certain pieces of tempered glass. The Purchaser may wish to take up insurance(s) covering glass breakage

#### viii) Warranties

- Where warranties are given by the manufacturers and/or contractors and/or suppliers of any of the equipment and/or appliances installed by the Vendor at the Unit, the Vendor shall assign to the Purchaser such warranties at the time when possession of the Unit is delivered to the Purchaser
- Materials, Fittings, Equipment, Finishes, Installations and Appliances The brand, colour and model of all materials, fittings, equipment, finishes, installations and appliances supplied shall be provided subject to Architect's selection, market availability and the sole discretion of the Vendor

#### COMMERCIAL SPECIFICATIONS

- 1) STRUCTURE
- Reinforced concrete structure and/or steel structure
- 2) BRICKS Reinforced concrete wall and/or brickwall and/or pre-cast concrete wall and/or dry wall
- 3) ROOFING TILES Reinforced concrete roof and/or insulated metal roofing system with appropriate water proofing
- 4) ROOF TIMBER Not Applicable
- 5) CEILING

7) DOORS

8) LOCKS

9) DECORATION

10) FLOORING

11) WALL TILES

Shop and Other Areas: False ceiling and/or skim coat with emulsion paint 6) WINDOWS

Cement and sand plaster and/or skim coat with emulsion paint up to false

a) Shop: Cement and sand screed and/or ceramic and/or homogeneous

a) Shop: Cement and sand plaster and/or skim coat with emulsion paint up to false ceiling height and/or exposed areas only

b) Other Areas: Cement and sand plaster and/or skim cat with emulsion paint up to false ceiling height and/or exposed areas only

a) Air-conditioners: Wall-mounted air-conditioning system provided to

Basin, Fan Coil Units, Electrical Points, Door Swing Positions and Plaster

Layout and location of basin, fan coil units, electrical points, door swing positions and plaster ceiling boards are subject to Architect's sole

Air-Conditioning system has to be maintained and cleaned on a regular

basis by the Purchaser. This includes and not limited to the cleaning of filters, clearing the condensate pipes and charging of gas to ensure good

The Purchaser is liable to pay annual fee, subscription fee and such other fees to the StarHub Cable Vision Ltd (SCV) and/or Internet Service Providers

(ISP) or any other relevant party or any other relevant authorities. The Vendor is not responsible to make arrangements with any of the said parties for the service connection for their respective subscription channels

The mechanical ventilation exhaust fan system (if any) has to be maintained and cleaned on a regular basis by the Purchaser to ensure good working

Glass is widely used in residential developments and may break and/or shatter due to accidental knocks or other causes. In addition, glass is a

nanufactured material and the Purchaser may wish to note that it may not be 100% free from impurities. These impurities may on rare occasions cause spontaneous glass breakage in certain pieces of tempered glass.

The Purchaser may wish to take up insurance(s) covering glass breakage

Where warranties are given by the manufacturers and/or contractors

vii) Materials, Fittings, Equipment, Finishes, Installations and Appliances

and/or suppliers of any of the equipment and/or appliances installed by the Vendor at the Unit, the Vendor shall assign to the Purchaser such

The brand, colour and model of all materials, fittings, equipment, finishes, installations and appliances supplied shall be provided subject to Architect's

selection, market availability and the sole discretion of the Vendor

b) Other Areas: Cement sand screed and/or ceramic and/or

Powder coated aluminum and/or uPVC framed glass windows All glazing with plain and/or tinted float and/or tempered and/or laminated glass Note: Colour of frames and glass is subject to Architect's selection

Powder coated aluminum and/or uPVC framed door

Good quality ironmongery provided to doors

ceiling height and/or exposed areas only

homogeneous tiles

12) SANITARY INSTALLATION

One basin with tap mixer

13) ELECTRICAL INSTALLATION

14) ADDITIONAL ITEMS

all Shops

Ceiling Boards

ii) Air-Conditioning

discretion and final design

and/or Internet access

condition of the system

Gass

Warranties

Purchaser

working condition of the system Cable Television and/or Internet Access

Mechanical Ventilation Exhaust Fan System

warranties at the time when possessior

NOTES:

a) Refer to Electrical Schedule for details

b) Emergency lighting including exit sign for all shops